THE

www.the-ivories.co.uk

6-18 Northampton Street, Islington, N1 2HY

THE TEAM

BUILDING & MAINTENANCE ENQUIRIES

Robert Forbes & Miles Savage Property Manager, St Andrews Bureau 07855 329 969 / 07976 573 990 Commerical@SAB.co.uk

LEASING ENQUIRIES

Hamish Cuming 07917 683 207 HCuming@wbproperties.com

Robin Thomas 07816 061 642 rt@theworkplacecompany.co.uk

Joe Tallis-Chisnall 07970 280 653 joe.tallischisnall@strettons.co.uk



UNIT SPECIFICATION

LOCAL AREA



ON SITE AMENITIES



PARKING

- There are 14 car parking spaces.
- Spaces are licensed to tenants and all vehicles onsite ۲ are monitored regularly to ensure tenants with parking have access to their dedicated space.




BICYCLE STORAGE

We have bicycle storage facilities located in the courtyard and communal garden.



COMMUNAL GARDEN

- A unique feature at The Ivories is the communal garden.
- There is seating available for you to sit and relax. ۲
- As a tenant you will also be able to host client events. ٠



COVID 19 UPGRADES

COVID 19 UPGRADES





To minimise contact between people using dedicated doors



Own Kitchen & WC's

To limit the number of people at any one time using typically busy areas



Sanitisation Points

In order to keep the workplace a healthy and virus free environment



Large Outdoor Areas

Good ventilation can help reduce the risk of spreading coronavirus, preferably through fresh air

PPE Available

Suitable personal protective equipment will be provided to all tenants

UNIT SPECIFICATION

The lvories comprise a prominent and attractive art deco building arranged over ground and two upper floors. The property provides a range of open plan studios, offices and open plan spaces. Each of the spaces are self-contained and have their own entrances onto the central courtyard.

The units have been recently refurbished offering a creative warehouse feel throughout that includes:

- Brand new air conditioning
- New kitchenettes
- Perimeter trunking
- New parquet wooden flooring
- Demised WC's
- New lighting
- 24 hour access
- Superfast fibre broadband



MOVE IN DAY

KEYS

• Our Property Manager will meet you on site to provide you with the keys to the unit.

UTILITIES & BUSINESS RATES

- Our Property Manager will show you where to locate your meter and will advise who the electricity and gas (where applicable) supplier is for your unit.
- You are responsible for the payment of all utilities and business rates during the tenancy. You will need to contact the utility suppliers and Islington Council to arrange for the accounts to be put into your name.

INTERNET

- Superfast fibre broadband will be installed within every unit and will be ready for you to plug in and go. The cost of broadband is covered by the tenant.
- Bridge Fibre is the current provider, however if you would like to use an alternative provider you will need to obtain prior Landlord's consent and a way-leave agreement.

INSURANCE

• We recommend obtaining contents insurance.





UNIT SPECIFICATION MOV

FAQ's

WHERE DO I COLLECT KEYS AND FOBS FOR THE OFFICE?

- We will contact you before you move in to establish how many keys you will need.
- Please report any lost passes or change in employment to the Property Manager so that we can correctly manage who has access to the building.
- Should you require additional keys or fobs please contact the Property Manager. We will require written consent via email with the new employees first & last name.

HOW DO I TURN ON THE UTILITIES IN MY OFFICE?

- All utility services are managed by the tenant.
- Should you require help locating your meter our Property Manager will be able to assist where possible.

WHAT IS THE FIRE EVACUATION PROCEDURE?

- We will provide your office with a print out detailing your nearest escape route and assembly point.
- We require all tenants to appoint their own fire marshal for ongoing employee fire awareness training.
- In the event of a fire and upon hearing the alarm, you must evacuate the building as quickly and safely as possible and assemble at the predetermined assembly point. Dial 999 and ask for the Fire Service.





UNIT SPECIFICATION

FAQ's

WHO DO I CALL FOR OUT OF HOURS EMERGENCIES?

- Please contact any of 'The Team' should you have any questions or queries and we will endeavour to get back to you as soon as possible.
- Should you require the emergency services please call 999 immediately.

WHERE DO I COLLECT POST AND PARCELS?

- The post is delivered directly to your unit.
- Please ensure the delivery address clearly lists the unit number.
- Please note that the Landlord does not take responsibility for lost, damaged or misplaced post.

WHO DO I REPORT MAINTENANCE ISSUES TO?

- Maintenance issues in the common parts are dealt with by our Property Management team. Regular checks are carried out around the building, however please feel free to provide feedback or raise any concerns you may have with us.
- All maintenance within the unit is the occupiers responsibility. Any modifications or changes to your space are subject to Landlord approval and will need to be re-instated at the end of your lease.

CAN I PARK ON SITE?

- Parking on site is only permitted for those who have a licence. The car park is frequently monitored and anyone parking without a licence will be fined.
- Should you require a parking space please contact the building Asset Manager.

WHAT TIME DO THE GATES CLOSE?

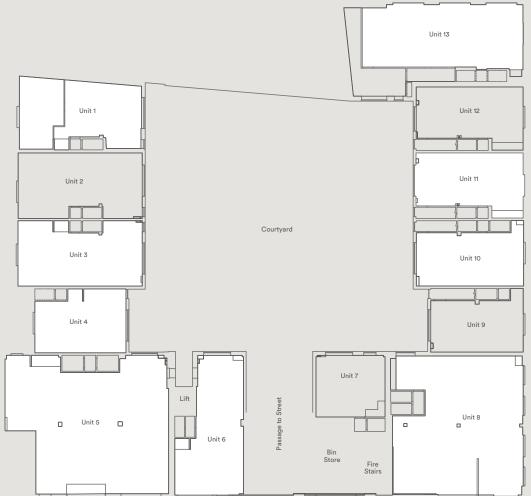
- The gates to the Courtyard are open between 08:00 18:30, Monday to Friday.
- Out of hours access can be gained using the fobs. Please note that it is a tenants responsibility to ensure they have the correct means of entry outside of office hours.

WHAT ARE THE RULES ON SIGNAGE & BRANDING?

• Signage and branding is only permitted with prior Landlord's consent.

FLOOR PLANS – GROUND FLOOR

Occupied Units Available Units Unit 1 566 sq ft Unit 3 556 sq ft Unit 4 392 sq ft Unit 5 1,417 sq ft Unit 6 560 sq ft Unit 8 1,242 sq ft Unit 10 1,230 sq ft Unit 11 439 sq ft Unit 13 977 sq ft



NORTHAMPTON STREET

FLOOR PLANS – FIRST FLOOR

Occupied Units	
Available Units	
Unit 9a	634 sq ft
Unit 10	1,230 sq ft
Unit 11a	808 sq ft
Unit 12a	779 sq ft
Unit 14	1,374 sq ft
Unit 16	878 sq ft
Unit 17	866 sq ft
Unit 18	632 sq ft
Unit 19	1,394 sq ft
Unit 20	1,618 sq ft
Unit 21	1,253 sq ft



NORTHAMPTON STREET

FLOOR PLANS – SECOND FLOOR

Occupied Units Available Units Unit 9a 634 sq ft Unit 10 1,230 sq ft Unit 11a 808 sq ft Unit 12a 779 sq ft Unit 14 1,374 sq ft Unit 23 1,843 sq ft Unit 24 1,287 sq ft



NORTHAMPTON STREET

DEMISE PLANS UNIT 1 - 566 SQ FT



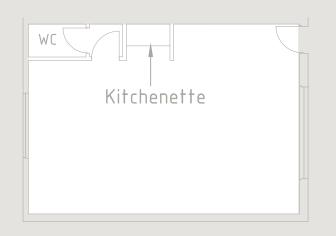
1 3	4 5	5 8 9	10	11		12		14	16	17	18		20	21	23	24
THE TEAM	LOCAL AREA	ON SITE AMENIT	ES COVID	9 UPGRADE	S UNIT	SPECIFICA	TION	FLOOR P	LANS	DEMI	SE PLANS	Ν	10VE IN DA	λY	FAQ	۶S

DEMISE PLANS UNIT 3 - 556 SQ FT



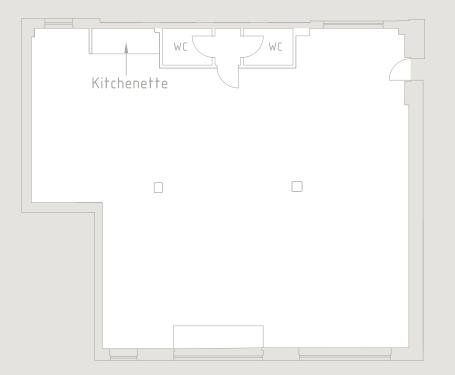
1 3	4 5	5 8 9	10 11	11a	12		14	16	17	18	19	20	21	23	24
THE TEAM	LOCAL AREA	ON SITE AMENITIES	COVID 19 UPGI	ADES UNI	T SPECIFICAT	TION	FLOOR P	LANS	DEMI	SE PLANS	Ν	MOVE IN DA	ΑY	FAG	ŞS

DEMISE PLANS UNIT 4 - 392 SQ FT



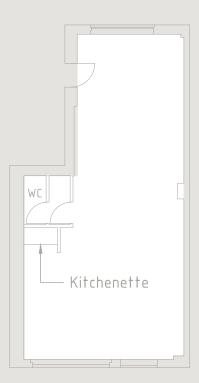
1 3	4 5 6	8 9	10 11	11a	12		14	16	17	18		20	21	23	24
THE TEAM	LOCAL AREA	ON SITE AMENITIES	COVID 19 UPGR	ADES UNI	T SPECIFICA	TION	FLOOR P	LANS	DEMI	SE PLANS	Ν	NOVE IN DA	AY .	FAQ	S

DEMISE PLANS UNIT 5 - 1,417 SQ FT



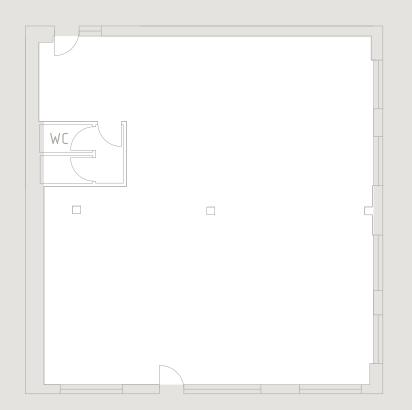
	3	4	5	6	8	9	10	11		12		14	16	17	18		20	21	23	24
TH	IE TEAM		LOCAL ARE	A	ON SITE AN	IENITIES	COVID 1	9 UPGRADE	S UNIT	SPECIFICA	TION	FLOOR PI	LANS	DEMI	SE PLANS	Ν	10VE IN DA	λY	FAQ)S

DEMISE PLANS UNIT 6 - 560 SQ FT



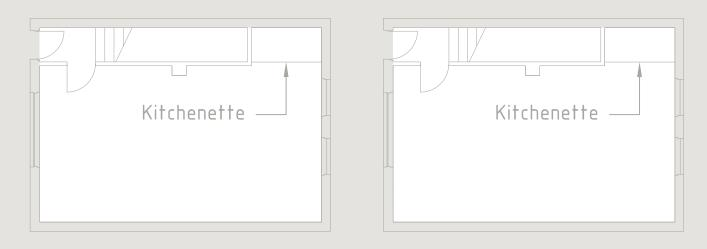
	3	4	5	6	8	9	10	11		12		14	16	17	18	19	20	21	23	24
1	HE TEAM		LOCAL ARE	A	ON SITE AM	IENITIES	COVID 19	9 UPGRADE	S UNIT	SPECIFICA	TION	FLOOR P	LANS	DEMI	SE PLANS	Ν	/IOVE IN D/	ΑY	FAG	S

DEMISE PLANS UNIT 8 - 1,242 SQ FT



1 3	4 5 6	8 9	10	11		12		14	16	17	18		20	21	23	24
THE TEAM	LOCAL AREA	ON SITE AMENITIES	COVID 19	UPGRADES	UNIT	SPECIFICA	TION	FLOOR P	LANS	DEMI	SE PLANS	Ν	10VE IN DA	λY	FAQ	S

DEMISE PLANS UNIT 9A - 634 SQ FT



First Floor

	3		5	6	8	9	10	11		12		14	16	17	18	19	20	21	23	24
т	HE TEAM	L	LOCAL ARE	A	ON SITE AN	IENITIES	COVID 19	UPGRADE	S UNIT	SPECIFICA	TION	FLOOR P	PLANS	DEMI	SE PLANS	Ν	10VE IN DA	ΑY	FAQ	S

DEMISE PLANS UNIT 10 - 1,230 SQ FT



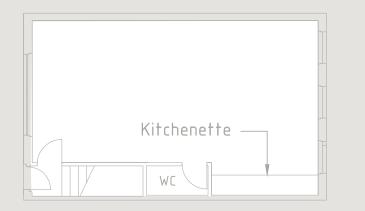
	3	4	5		8	9	10	11		12	13	14	16	17	18		20	21	23	
TH	E TEAM	L	OCAL ARE	Ą	ON SITE AM	IENITIES	COVID 19	9 UPGRADE	S UNIT	SPECIFICA		FLOOR P	PLANS	DEMI	SE PLANS	Ν	NOVE IN DA	ΑY	FAQ	S

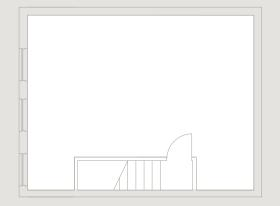
DEMISE PLANS UNIT 11 - 439 SQ FT



1 3	4 5	5 8 9	10	11		12		14	16	17	18	19	20	21	23	24
THE TEAM	LOCAL AREA	ON SITE AMENITIE	G COVID	9 UPGRADE	S UNIT	SPECIFICA	TION	FLOOR P	LANS	DEMI	SE PLANS	Ν	NOVE IN DA	ΑY	FAG	s

DEMISE PLANS UNIT 11A - 808 SQ FT

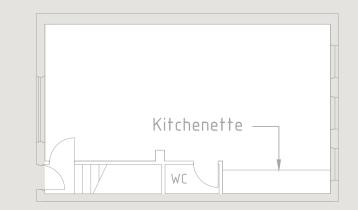


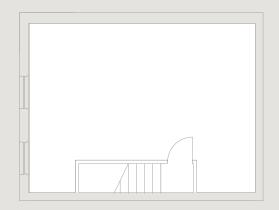


First Floor



DEMISE PLANS UNIT 12A - 779 SQ FT

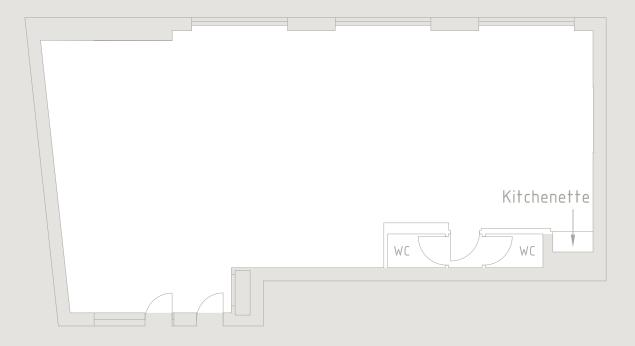




First Floor

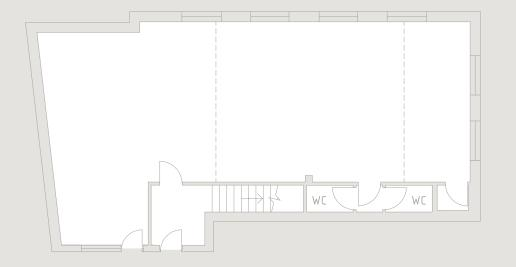


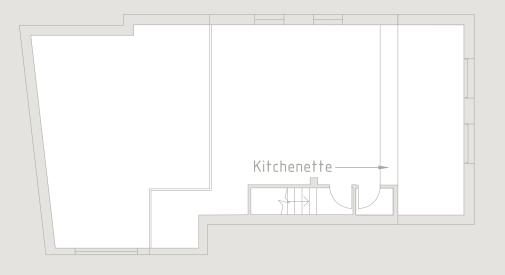
DEMISE PLANS UNIT 13 - 977 SQ FT



1 3	4 5		8	9	10	11		12	13	14	16	17	18	19	20	21	23	24
THE TEAM	LOCAL AREA	. (ON SITE AM	1ENITIES	COVID 1	9 UPGRADE	S UNIT	SPECIFICA	TION	FLOOR F	PLANS	DEMI	SE PLANS	Ν	MOVE IN D	ΑY	FAG	s

DEMISE PLANS UNIT 14 - 1,374 SQ FT

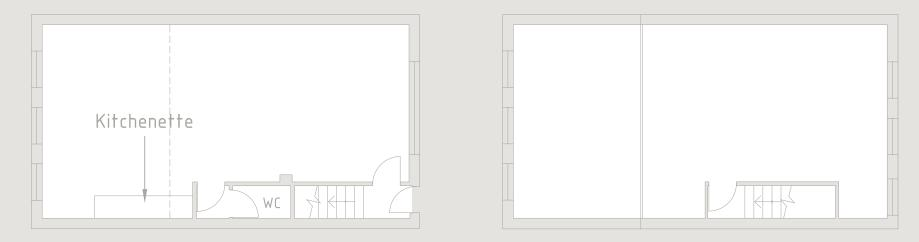




First Floor



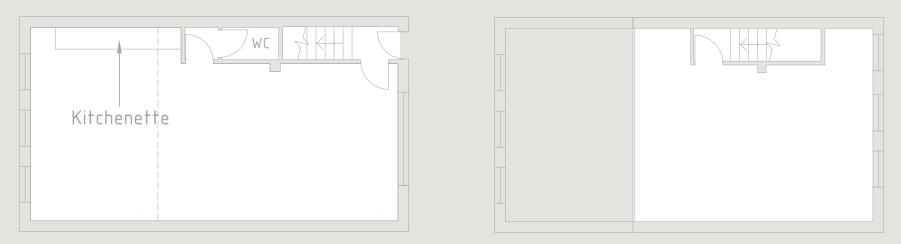
DEMISE PLANS UNIT 16 - 878 SQ FT



First Floor

	3	4	5	6	8	9	10	11		12		14	16	17	18		20	21	23	24
т	HE TEAM	L	LOCAL ARE	A	ON SITE AM	IENITIES	COVID 19	UPGRADE	S UNIT	SPECIFICA	TION	FLOOR P	PLANS	DEMI	SE PLANS	Ν	10VE IN DA	λY	FAQ	S

DEMISE PLANS UNIT 17 - 866 SQ FT

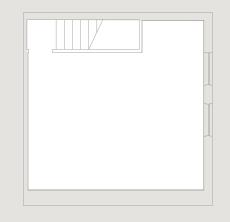


First Floor

3		5	6	8	9	10	11		12		14	16	17	18		20	21	23	24
HE TEAM	L	LOCAL ARE	A	ON SITE AM	IENITIES	COVID 19	9 UPGRADE	S UNIT	SPECIFICA	TION	FLOOR P	PLANS	DEMI	SE PLANS	Ν	10VE IN DA	λY	FAQ	S

DEMISE PLANS UNIT 18 - 632 SQ FT

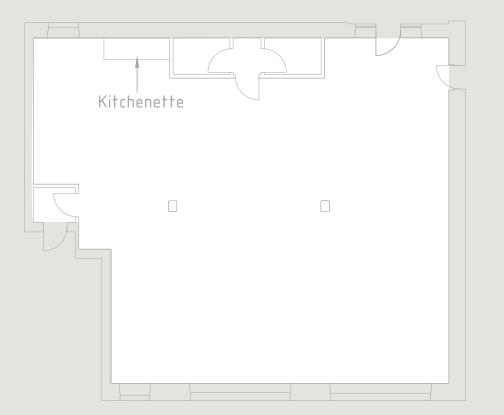






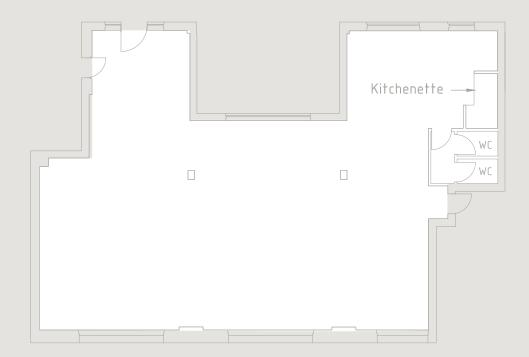


DEMISE PLANS UNIT 19 - 1,394 SQ FT



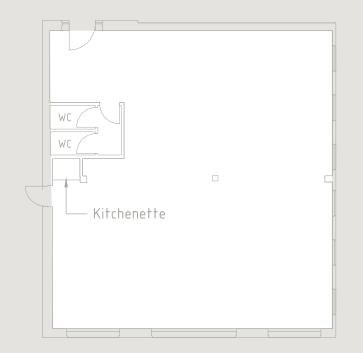
	3	4	5	6	8	9	10	11		12	14	16	17	18	19	20	21	23	24
т	HE TEAM	l	LOCAL ARE	A	ON SITE AM	IENITIES	COVID 19	9 UPGRADE	S UNIT	SPECIFICA	FLOOR P	LANS	DEMI	SE PLANS	Ν	NOVE IN DA	λY	FAQ	۶S

DEMISE PLANS UNIT 20 - 1,618 SQ FT



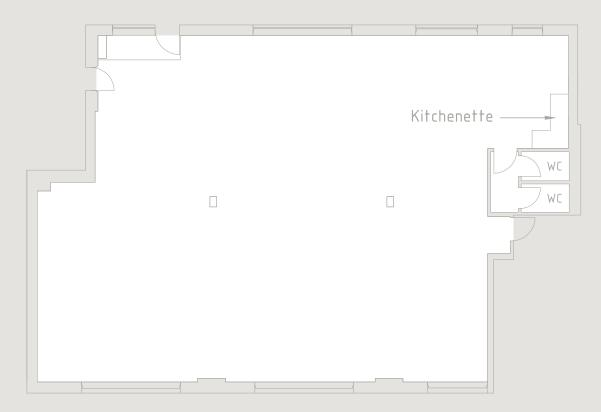
	3	5	6	8	9	10	11		12		14	16	17	18		20		23	
ТН	IE TEAM	LOCAL ARE	A	ON SITE AN	IENITIES	COVID 1	9 UPGRADE	S UNIT	SPECIFICA	TION	FLOOR P	LANS	DEMI	SE PLANS	Ν	IOVE IN DA	Y	FAQ	S

DEMISE PLANS UNIT 21 - 1,253 SQ FT




	3		5		8		10	11		12		14	16	17	18		20	21	23	24
TH	IE TEAM	L	LOCAL ARE	Ą	ON SITE AM	IENITIES	COVID 19	UPGRADE	S UNIT	SPECIFICA	TION	FLOOR P	LANS	DEMI	SE PLANS	Ν	10VE IN DA	λY	FAQ	S

DEMISE PLANS UNIT 23 - 1,843 SQ FT



	3	5	6	8	9	10	11	11a	12	13	14	16	17	18	19	20	21	23	24
тн	E TEAM	LOCAL ARE	A	ON SITE AN	IENITIES	COVID 1	9 UPGRADE	S UNIT	SPECIFICA	TION	FLOOR P	LANS	DEMI	SE PLANS	Ν	NOVE IN DA	AY .	FAQ	S

DEMISE PLANS UNIT 24 - 1,287 SQ FT



1 3	4 5 6	8 9	10	1 11a	12	13	14	16	17	18		20	21	23	24
THE TEAM	LOCAL AREA	ON SITE AMENITIES	COVID 19 UPO	RADES UNI	T SPECIFICA	TION	FLOOR P	PLANS	DEMI	SE PLANS	N	10VE IN DA	ΑY	FAQ	S