WORKSTOWN.CO.UK

3 UNITS REMAINING

PHASE 1 COMPLETE 4,101 – 15,499 SQ FT AVAILABLE ON A LEASEHOLD BASIS


Workstown

A406 | EDMONTON

THREE UNITS AVAILABLE WITHIN A NEW INDUSTRIAL VISION FOR NORTH LONDON

The completion of Workstown Phase 1 represents the kickstart of a visionary collaboration between Enfield Council and HBD, in delivering a significant transformation and economic boost to the area aimed at breathing new life into North London, by creating a new working community in Enfield which encourages SMEs to thrive and generate employment. **Workstown Phase 1** comprises 58,469 sq ft of varying space over nine new industrial / warehouse units within a secured gated scheme. It is the beginning of the larger, ambitious expansion for the area and has been built to the highest standards, and is perfectly placed to serve the North and Central London markets as well as reaching out towards Hertfordshire, Cambridgeshire and Essex.





LED lighting with PIR/daylight sensors



Floor loading 37.5kN/m²



roof lights & photovoltaic panels

8m eaves height

3 phase power



Electric loading doors





A406 | EDMONTON

Ponders **æ** End <u>Station</u>

Edmonton Green Station

Workstown Phase 2 as currently planned, will represent the regeneration of a 28 acre site that will make Workstown the biggest industrial scheme created for North London.

Early adopters of the three units that remain, will secure the long-term benefits of a bigger opportunity for future expansion and collaboration within an important hi-spec industrial hub, which will represent a further 300,000 sq ft of unit space, strategically located to maximise business connectivity.

*Phase 2 as currently planned.

Workstown

Phase Phase

Montagu Recreation Ground

CONDUIT LANE

A110

Lee Valley Golf

Course

A406

Meridian
Water Station

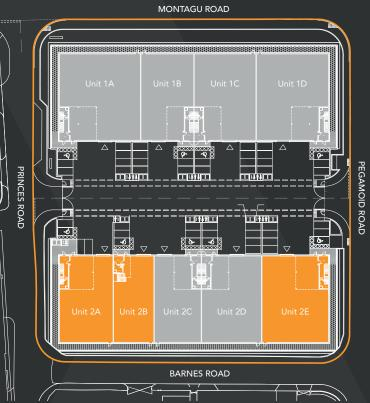
William Girling

ACCOMMODATION

Units	sq ft	sq m
1A (Let)		
Ground Floor	7,492	696
1st Floor	1,367	127
Total	8,859	823
Car Parking Spaces		7
1B (Let)		
Ground Floor	4,822	448
1st Floor	925	86
Total	5,748	534
Car Parking Spaces		7
1C (Let)		
Ground Floor	5,673	527
1st Floor	926	86
Total	6,598	613
Car Parking Spaces		7
1D (Let)		
Ground Floor	6,684	621
1st Floor	1,324	123
Total	8,008	744
Car Parking Spaces		7
2A (Available)		
Ground Floor	4,994	464
1st Floor	1,184	110
Total	6,178	574
Car Parking Spaces		4
2B (Available)		
Ground Floor	3,714	345
1st Floor	388	36
Total	4,101	381
Car Parking Spaces		3
2C (Let)		
Ground Floor	4,295	399
1st Floor	926	86
Total	5,220	485
Car Parking Spaces		3
2D (Let)	5 100	
Ground Floor	5,490	510
1st Floor	915	85 505
Total	6,405	595 7
Car Parking Spaces		/
2E (Available)	(100	575
Ground Floor	6,189	575
1st Floor Total	1,163	108 683
Total Car Parking Spaces	7,352	003 7
Carraiking spaces		









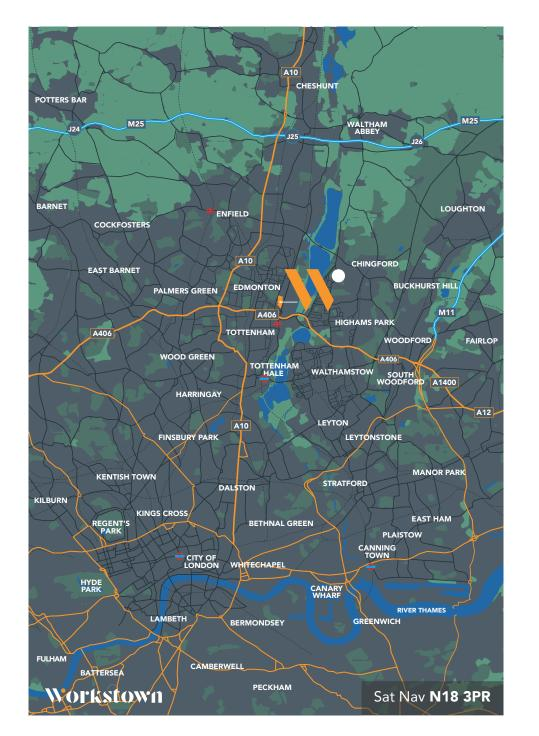




A406 | EDMONTON







LOCATION

Workstown is situated in Enfield and sits prominently on Montagu Road adjacent to the A406, with easy access to the A1055 Meridian Way and the A10 Great Cambridge Road.

The area's network of connected travel systems and the ability to house a variety of business types and sizes will enhance the business community element to thrive as an important industrial destination for the area.

Distances	miles		
A406	0.7	The City	9.6
Meridian Water Station	0.9	London City Airport	13.2
A10 Cambridge Junction	1.9	West End	20.1
Tottenham Hale Tube Station	1.9	Heathrow Airport	24.5
Enfield Town Centre	3.5	Stansted Airport	27.9
M25 Junction 25	5.1	Luton Airport	30



A406 | EDMONTON



MERIDIAN WATER

Located less than a mile from Workstown, Meridian Water is Enfield Council's vision to create a special, riverside location that will attract major employers alongside ambitious start-ups and scale ups.

The £6bn, regeneration project will create beautiful homes and world-class public spaces, enlivened by a mix of growing industries, new shops, leisure facilities and transport connections. Its proximity to Workstown endorses the collective commitment to regenerate this area of North London.





Workstown

A406 | EDMONTON

WORKSTOWN.CO.UK



Terms

The units are available on new leases. Full terms available on application.



Cliff Bonnett cliff@sbhpageread.co.uk 07850 867632


Ben Pater ben@sbhpageread.co.uk 07915 066170



Mark Gill mgill@adroitrealestate.co.uk 07702 895010

Steve Williams swilliams@adroitrealestate.co.uk 07860 708665





A development by



Misrepresentation Act 1967 - Whilst all the information in this brochure is believed to be correct, neither the agents nor their client guarantee its accuracy nor is it intended to form part of any contract. All areas quoted are approximate. September 2023 Designed by