One Stratford Place

E20 1EG



20,914 sq ft of perfectly connected workspace sitting atop Stratford Station and at the heart of London's most vibrant neighbourhood





Sitting at the heart of Stratford, OSP enjoys immediate access to a diverse and eclectic array of food, drink, retail and leisure amenities, green spaces and open water



Restaurants & Bars



(1) Westfield

Featuring:

Pasta Remoli Joe Blakes Honi Poke Shake Shack Pinkberry Bababoom Cabana Lotus Leaf Big Easy Doughnut Time Japan Centre Tortilla Rosa's Thai Cafe Caffè Concerto Lokma Gourmet Burger Kitchen Ergon Pho Tiramisu Cafe

Wahaca Figo Balans East Tapas Revolution Tap East Sky Bar and Terrace

The Real Greek

Ghara

Busaba

The Bat and Ball The Cow Neighbourhood Bar

22 Roof East

2 Allegra

3 Kitchen E20

4 Darkhorse

5 Signorelli East Village

6 Steakout

Queen's Head

8 The Abbey Tap

Pitch

10 Tonkotsu

11 Heavenly Desserts

12 Haugen

13 Viva! Vegan

14 The Last Drop

15 Taverna in The Park

6 Barge East Restaurant

17 Crate Brewery

& Pizzeria Alfred Le Roy

19 White Post

Bar & Cafe

20 Rule Zero

21 Two More Years



Leisure & Fitness



- 1 Anytime Fitness
- 2 Gymbox
- Crossfit 1971
- 4 Olympic Park PT
- Better Gym
- 6 Olympic Park Outdoor Gym
- 7 9Round
- 8 Lee Valley Velopark
 - **Mountain Bike Trails**
- Lee Valley BMX Track
- Lee Valley Hockey & Tennis Centre
- Copper Box Arena
- London Marathon Community Track
- Groundwork Gym
- Elite Evolution
- F45 Training
- 16 Crossfit



Queen Elizabeth Olympic Park

Queen Elizabeth Olympic Park is the most vibrant park every day of the week.

At 560 acres, there's always something new to explore and discover.

Experience sports after work, weekly events and iconic venues – or just relax at lunch in landscaped parklands with a plethora of cafés.

- London Stadium
- London Marathon
 Community Track
- London Aquatics Centre
- Great British Garden
- Lee Valley Hockey & Tennis Centre
- Lee Valley Velopark
- Lee Valley BMX Track

- Copper Box Arena
- Queen Elizabeth Park
 Public Climbing Wall
- London Blossom Garden
- Wetlands Walk
- ArcellorMittal Orbit
- Boat Tours
- Restaurants/Cafés x 15



In Great Company

Stratford is home to a wide range of occupiers, from fledgling start-ups to highly established global businesses. Position yourself amidst this truly diverse mix of ambitious and forward-thinking organisations.



















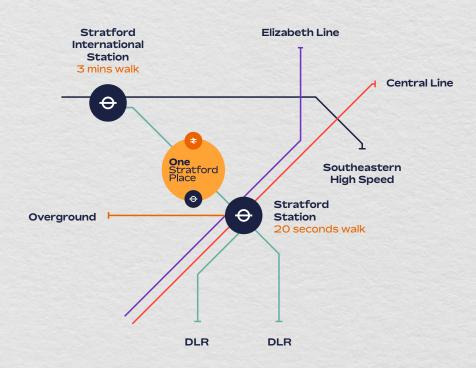






MATCHESFASHION

Exceptionally Connected



Underground +

Rail terminals 🕏

Airports X

Heathrow

41 mins

18 mins

13 mins

Paddington

Tottenham Court Road

Liverpool Street 7 mins

Bond Street 16 mins

Farringdon 10 mins

Whitechapel 5 mins

Canary Wharf 9 mins Canary Wharf
10 mins

Bank 11 mins

Moorgate 12 mins

Tottenham Court Road
13 mins

Bond Street
16 mins

St Paul's 13 mins

Oxford Circus
18 mins

Westminster 22 mins

Liverpool Street 9 mins

London Bridge

16 mins

King's Cross St Pancras 17 mins

Paddington 17 mins

Euston 20 mins

Waterloo 20 mins

Victoria 25 mins

Paris
2hr 19 mins

2

London City

19 mins

Gatwick 51 mins

Heathrow 57 mins

Stansted 61 mins





A brand new feature reception and arrival experience just seconds from Stratford Station

One Stratford Place

Floorplan – Level 10

Availability


Level 10

20,914 sq ft

Stratford Station

20 seconds



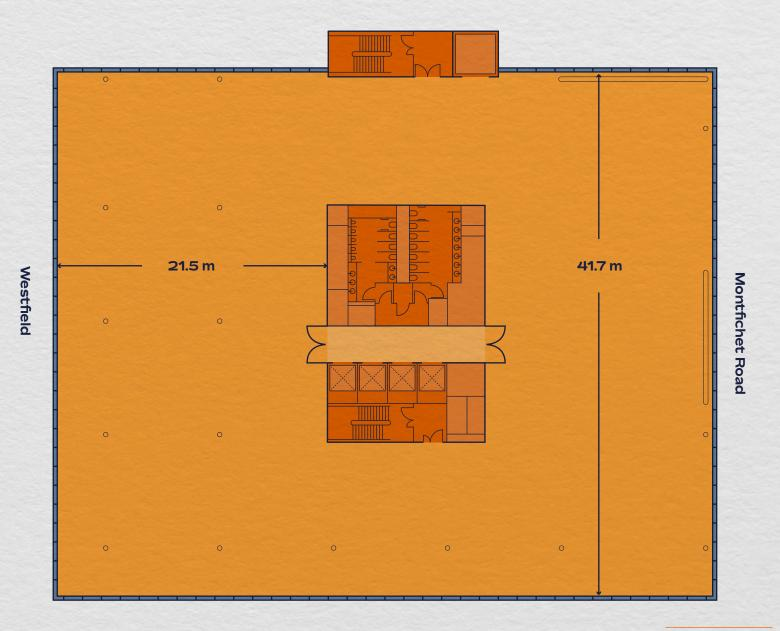


Reception

17

Floorplan - Level 10

20,914 sq ft 1,943 sq m





Summary Spec

One Stratford Place benefits from a highly efficient design and high-quality specification



Reduced operational carbon – heating and cooling provided by offsite plant which fuels the entire Olympic Park



EPC Rating B



New communal landscaped roof terrace



Targeting minimum BREEAM Excellent



Immediate access to 560 acres of landscaped parkland



1:10 m² Occupancy Density



2.95m Floor to Ceiling Height



6 Showers



Highly efficient, flexible floorplate



Floor-ceiling glazing on all 4 facades



Low-energy LED lighting



150 mm Raised
Access Flooring



23 Bike



Brand new feature reception





One Stratford Place

Get In Touch





CBRE

Alex Novelli

+44 (0) 7860 594 752 alex.novelli@cushwake.com

Tom Meijer

+44 (0) 7540 595 379 tom.meijer@cbre.com

Ben Thompson

+44 (0) 7827 735 583 ben.thompson@cushwake.com

Joe Bryan

+44 (0) 7385 461 183 joe.bryan@cbre.com

Cushman & Wakefield and CBRE on their behalf and for the Vendors or Lessors of this property, whose Agents they are, give notice that: These particulars are set out as a general outline only for guidance to intending Purchasers or Lessees, and do not constitute any part of an offer or contract. Details are given without any responsibility and any intending Purchasers, Lessees or Third Parties should not rely on them as statements or representations of fact, but must satisfy themselves by inspection or otherwise as to the correctness of each of them. No person in the employment of Cushman & Wakefield and CBRE has any authority to make any representation or warranty whatsoeverin relation to this property. Unless otherwise stated, all prices and rents are quoted exclusive of VAT. This proposal is believed to be correct at the date of publication but its accuracy is in no way guaranteed, neither does it form part of any contract. You should take all appropriate professional advice including premises details and financial/rental information. All areas, measurements and dimensions are approximate. CGI renders shown are for illustrative purposes only. Published Q3 2022.