



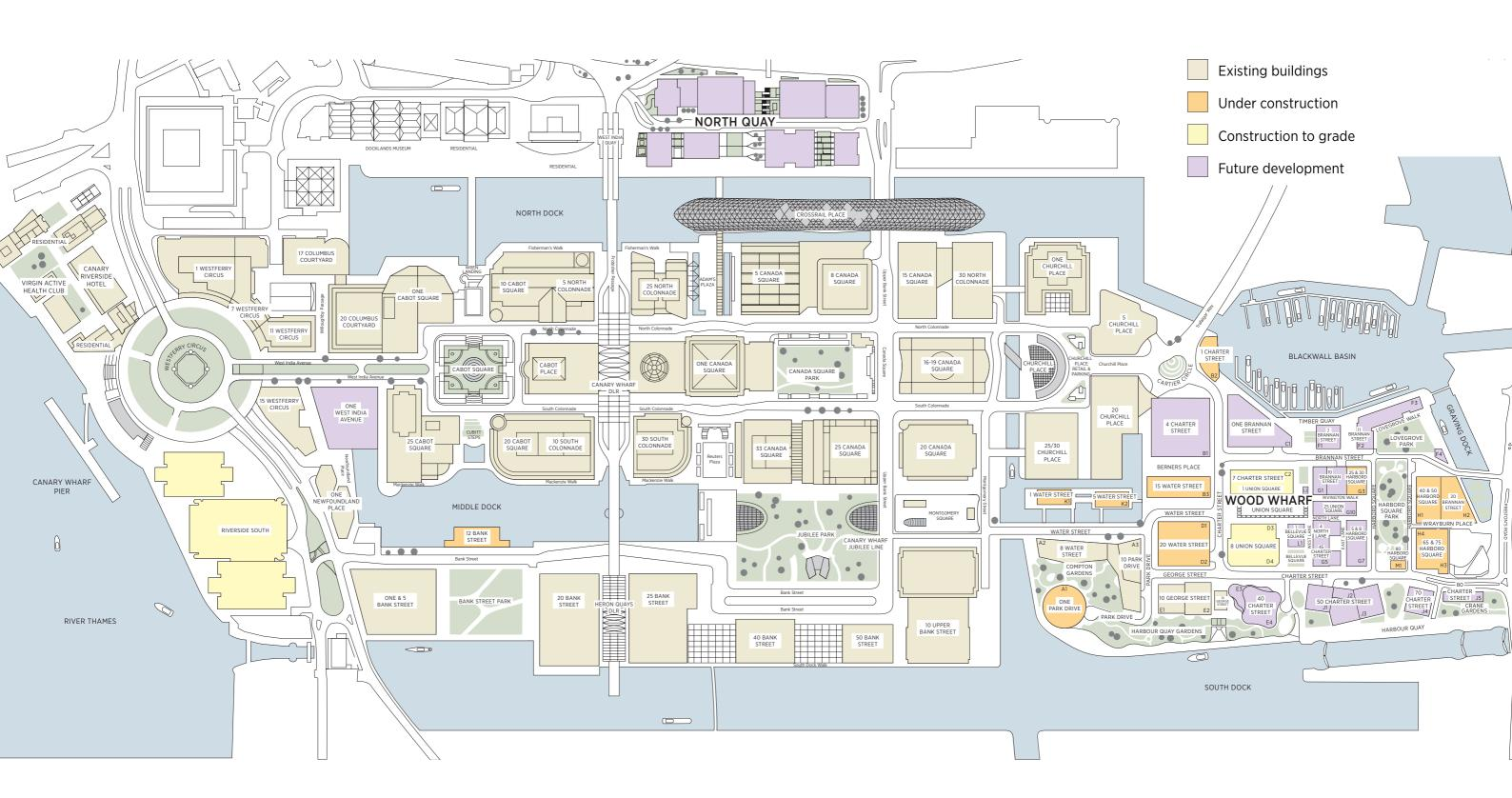


CANARY WHARF

Canary Wharf is one of London's most exciting hubs; a city within a city where people can live/work/play and enjoy all the benefits of the private Estate. This includes great transport links, access to green spaces and waterside living; and a wide range of amenities including an award-winning arts and events programme and UK's largest free public art collection. Canary Wharf's retail offering comprises over 300 shops, including grocery stores, pharmacies, health clubs, bars and restaurants, all within 15 minutes' walk.



CANARY WHARF ESTATE & WOOD WHARF MASTERPLAN



CANARY WHARF ESTATE OVERVIEW

128 acres

total acreage of the Canary Wharf estate

49.1

million people visited the shopping malls in 2019

million sq ft of mixed-use development in Canary Wharf Group's development pipeline at Canary Wharf

16

million sq ft of office space

4

transport stations; one London Underground station, one Elizabeth line station and two Docklands Light **Railway stations**



sq ft of retail space, 300+ shops, cafés, bars, restaurants, services & amenities



diverse and culturally inspiring events & exhibitions take place each year pieces of public art integrated in to the built environment

5.5

3,600+

new homes in the development pipeline at Canary Wharf

75+



CANARY WHARF **RETAIL & RESTAURANTS**

1 MILLION SQ FT of retail and amenities

A FURTHER 380,000 SQ FT

of shops, restaurants and bars opening soon

300+ shops, cafés, bars, restaurants, services and amenities

> 5 shopping malls



Maje



The Ivy in the Park



LAP Bikes



No35 Mackenzie Walk



Polo Ralph Lauren



Ollie Quinn



Monica Vinader



Roka

CANARY WHARF SERVICES AND AMENITIES

A strong portfolio of health and wellbeing brands



Babylon Health







Pure Sports







The Regenerative Clinic

Freedom Back Clinics

CANARY WHARF SERVICES AND AMENITIES

A strong portfolio of health and wellbeing brands



Get a Drip



Smilepod



Le Chalet Cryo



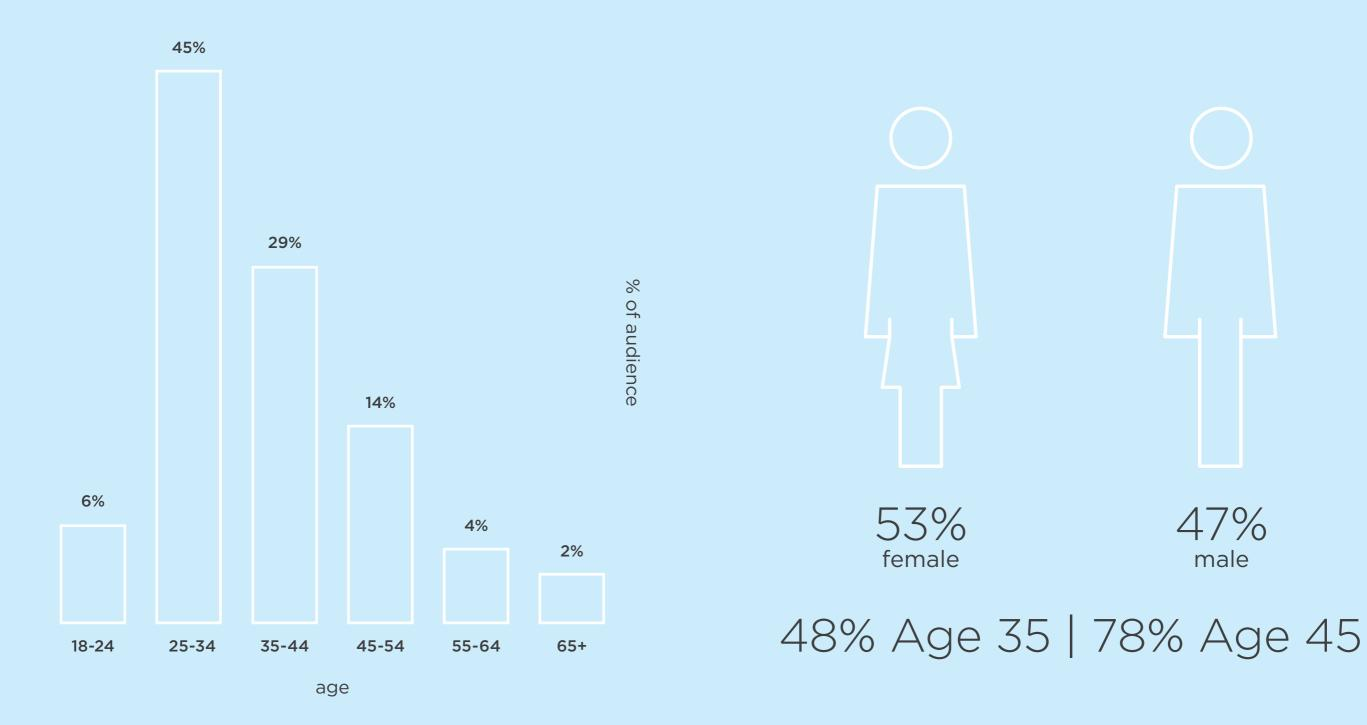


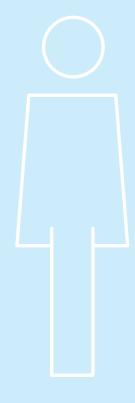






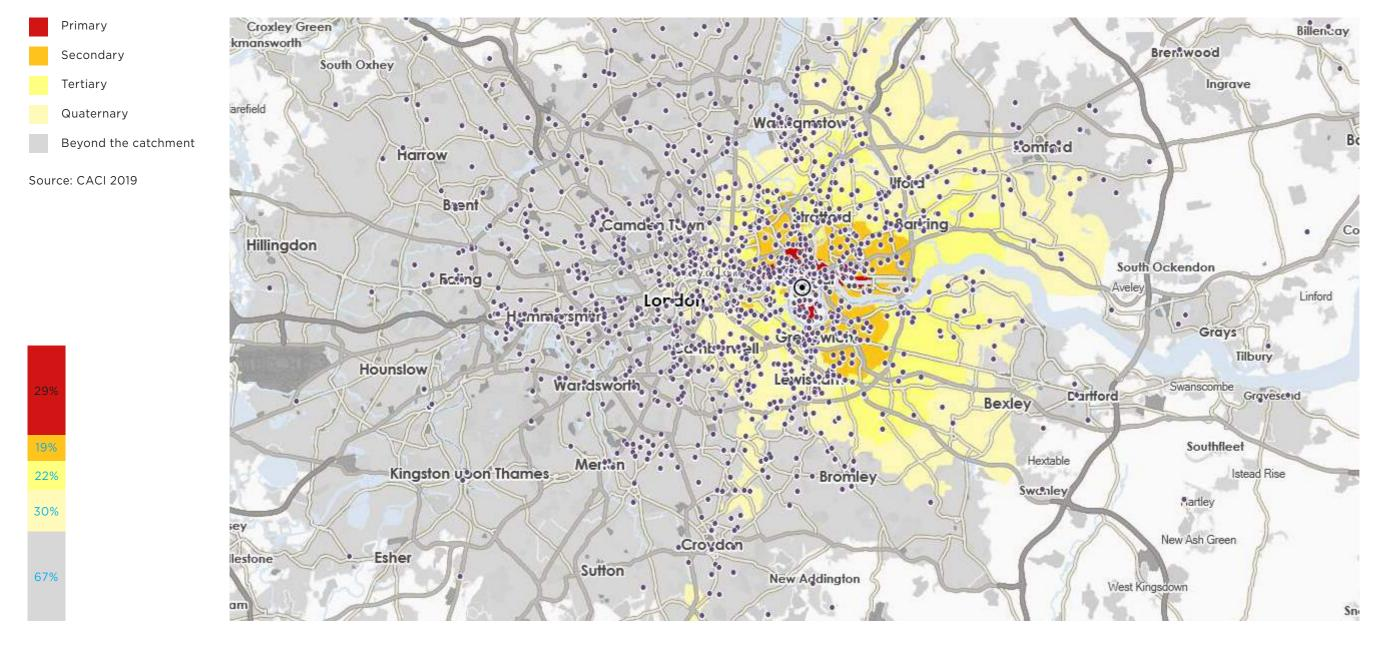
CANARY WHARF **VISITOR PROFILE**





47% male

CANARY WHARF CATCHMENT



% of Respondents

2.9 MILLION RESIDENTS WITHIN CANARY WHARF'S CATCHMENT

In 2019 there was a significant increase in the proportion of visitors arriving from beyond the retail footprint catchment, indicative of the growth in prominence of workers at the centre.

CANARY WHARF PUBLIC REALM



CANARY WHARF'S OPEN SPACES

Designed to counterbalance an environment that is characterised by high-rise buildings. The 20 acres of landscaped parks, gardens and squares are beautifully designed and relaxing places to enjoy.

CANARY WHARF IS HOME TO UK'S LARGEST COLLECTION OF FREE TO VISIT PUBLIC ART 80+ pieces by some of the most inspired artists, designers and craftsmen of today.

CANARY WHARF SUSTAINABILITY

We are the most sustainable developer in the UK and have built 10 million sq ft of sustainable certified space.

Designed, developed and managed by Canary Wharf Group (CWG) with an unrivalled reputation and commitment to the Estate it calls home.

CWG ARE COMMITTED TO MAKING CANARY WHARF THE MOST SUSTAINABLE PLACE TO LIVE. WORK AND PLAY IN THE UK

- Committed to achieve net zero carbon by 2030
- First in the sector to sign the Amazon Climate Pledge
- 100% electricity purchased from renewable sources since 2012

NO WASTE TO LANDFILL

- Leaders in their sector having recycled and reduced more than any other developer since 2009
- 9 million + items of single-use plastic have been recycled or removed from the Estate
 - 'Plastic Free Communities' status by Surfers Against Sewage

- Over 20 acres of landscaped parks, gardens and square that include the largest collection of free to visit public art in the UK

- Largest installation of green roofs in the UK

-33 buildings FSC (Forestry Steward Certification) certified buildings - more than any other develop

- Constant air monitoring to ensure the air at Canary Wharf is cleaner than the City or West End

BIODIVERSITY ACTION PLAN TO ENSURE A THRIVING ECOSYSTEM ACROSS THE ESTATE

- Over 1,000 trees, 4,000 shrubs and 70,000 seasonal plants

CANARY WHARF TRANSPORTATION





GETTING HERE

London Underground Buses / Coaches Docklands Light Railway **River Bus** Pedestrian & Cycle routes London City Airport

ALL 3 NEWEST LINES ON LONDON NETWORK AT CANARY WHARF

DOCKLANDS LIGHT RAILWAY

(above ground)

JUBILEE LINE (crosses every tube line)

ELIZABETH LINE (coming spring 2021)

ALL 4 INTERNATIONAL **AIRPORTS ACCESSED** WITHIN 10-40MINS




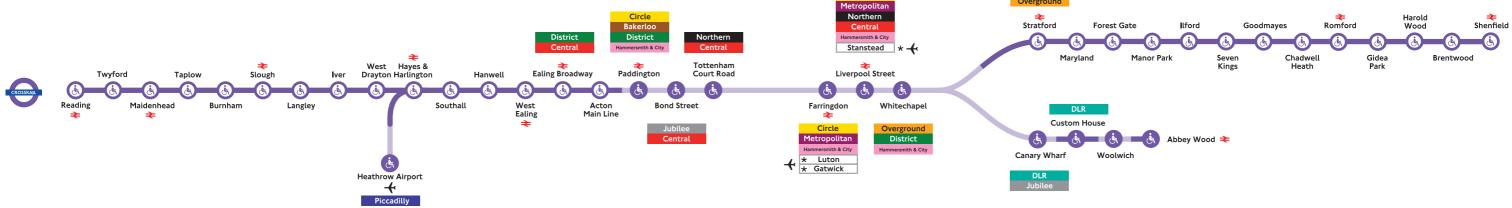
ALL 9 LONDON MAINLINE STATIONS ACCESSED WITHIN 10-30MINS





CANARY WHARF CROSSRAIL ELIZABETH LINE





OPENING SPRING 2022 Located on the north side of the Estate, adjacent to North Quay

200+ MILLION passengers are estimated to use the network in the first year

12 TRAINS per hour will service Canary Wharf in each direction

CANARY WHARF AVAILABLE SPACE



Opportunities on the Estate range between 400 sq. ft. and 20,000 sq. ft units in both prominent high footfall locations and dedicated Health and Wellness malls.

EVI GEORGADIDIS HEALTHCARE - SPECIALIST MARKETS

DIRECT LINE

EMAIL

evi.georgadidis@cushwake.com

MOBILE +44(0) 7990 564 747



Canary Wharf Group plc is a wholly owned joint venture be Misrepresentation Act 2 is and other details are gi as to their accuracy; Canary Wharf Group plc will not be liable, in negligence or oth for any loss arising from the use of the particulars.

all description

CHARLOTTE WOODHOUSE RETAIL LEASING

ONE CANADA SQUARE, CANARY WHARF,

TELEPHONE +44 (0)20 7418 2000

DIRECT LINE 44 (0)20 7418 2305

MOBILE