To Let




Elmhirst Park 157,554 sq ft (14,637 sq m)



ELMHIRST PARK, MIDDLEFIELD RD, BARNSLEY S75 4LS

FULLY FITTED, TEMPERATURE CONTROLLED INDUSTRIAL WAREHOUSE UNIT

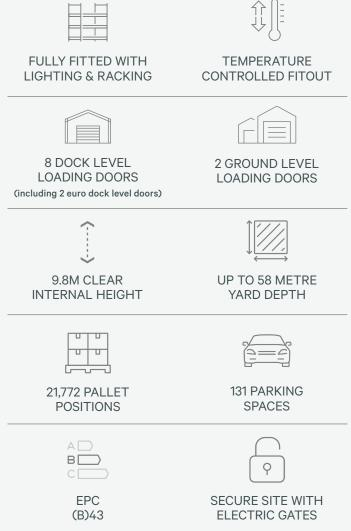


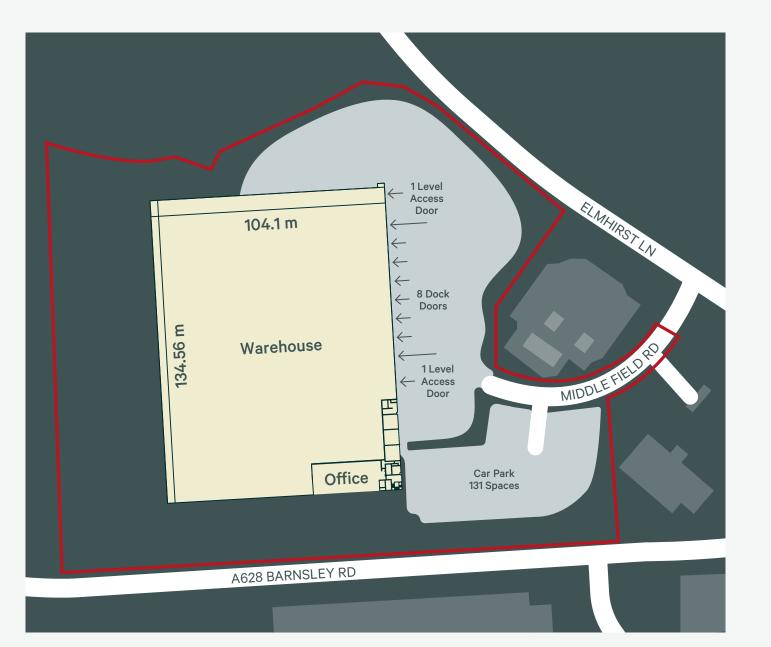


Elmhirst Park comprises a modern, good quality, distribution warehouse with office accommodation across two floors.

The property sits within a secure site with extensive HGV and car parking areas.

Specification





Schedule of Accommodation

AREA	SIZE (SQ FT)	SIZE (SQ M)
Warehouse	142,579	13,246
Ground Floor Office	7,699	715
First Floor Office	7,276	676
TOTAL	157,554	14,637

*Measured on basis of Gross Internal Area



Location

The property is in an excellent location, fronting the Dodworth by-pass (A628), less than a mile from J37 M1.



DRIVE TIMES

Junction 37, M1 Motorway 3 minutes (0.9 miles)

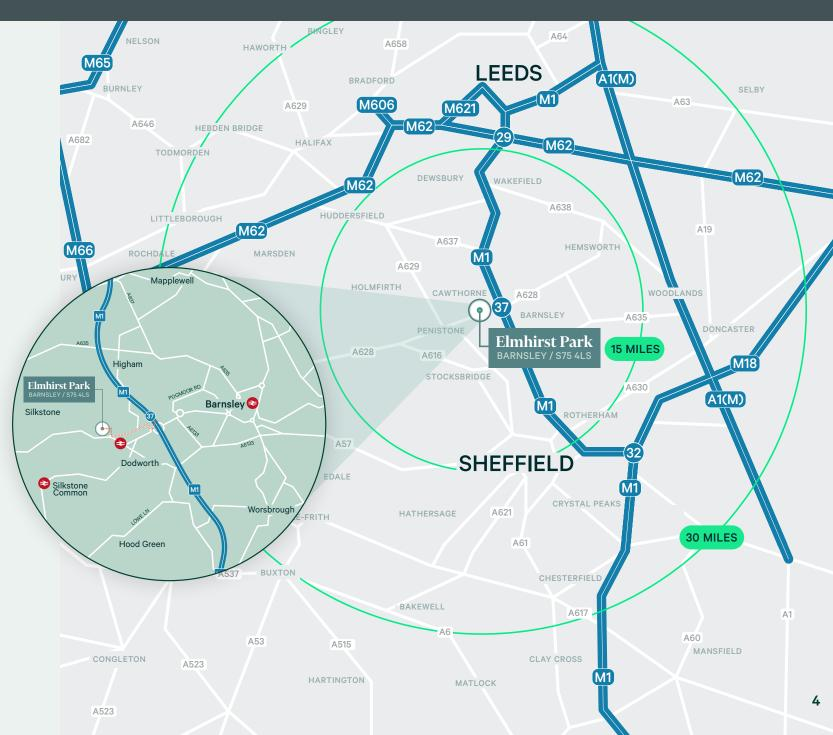
Barnsley Town Centre 7 minutes (2.5 miles)

Junction 29, M62 Motorway 18 minutes (15.9 miles)

Junction 32, M1 Motorway 20 minutes (16.9 miles)

Sheffield City Centre 27 minutes (15.5 miles)

Leeds City Centre 29 minutes (21.6 miles)



TO LET ELMHIRST PARK (157,554 SQ FT)





Disclaimer: CBRE Limited, March 2024



Terms

The property is available by way of a sublease or a new lease directly with the landlord. VAT All figures quoted are subject

to VAT at the prevailing rate where applicable.

Legal Costs

Each party to be responsible for their own legal costs incurred.

Rateable Value 23/24 : £795.000

Business

Rates

Estimated Rates Payable 23/24 : £424,070

Contacts

Viewing is strictly by prior appointment, please contact:

Mike Baugh M: 07785 284 994 Mike.Baugh@cbre.com **Josh Holmes** M: 07984 444 972 Joshholmes@cartertowler.co.uk

Danielle Raunjak M: 07714 145 984 Danielle.Raunjak@cbre.com Hazel Cooper M: 07811 234 627 hazelcooper@cartertowler.co.uk



+44 (0)113 394 8800 vww.cbre.co.uk

