


TO LET

NEW RETAIL AND LEISURE OPPORTUNITIES NOW AVAILABLE











GET TO KNOW THE AREA

One of the greenest places to live in London

Woodberry Down is a sustainable place to live and enjoy, with community at its heart. Since 2009, the area has undergone regeneration in a 30-year project to deliver over 5,500 new homes over 64 acres. Berkeley Homes have delivered over 2,300 homes to date.

Woodberry Down is set next to the spectacular natural surrounds of the Woodberry Wetlands and a sailing reservoir It is a place that is committed to the natural environment, energy conservation and to enhance the area's abundant wildlife. It has attracted naturalist such as Sir David Attenborough and the BBC's Spring Watch.

With nearby schools, a community centre and great community facilities alongside public open spaces – where events and activities take place year round – Woodberry Down has been recognised as a best practice example development in London, nationally and internationally and continues to win awards year on year.

CONNECTIVITY

This vibrant neighbourhood benefits from unparalleled connectivity. Woodberry Down is served by the nearby Manor House tube station, providing swift access to the Piccadilly Line, your gateway to the West End, King's Cross Station and Heathrow Airport.

Additionally, Finsbury Park Station is a stone's throw away, offering connections to National Rail services and the Victoria and Piccadilly Lines. This strategic location ensures that Woodberry Down is superbly linked to central London and key transport hubs, making it an ideal base for businesses looking to thrive in the capital.

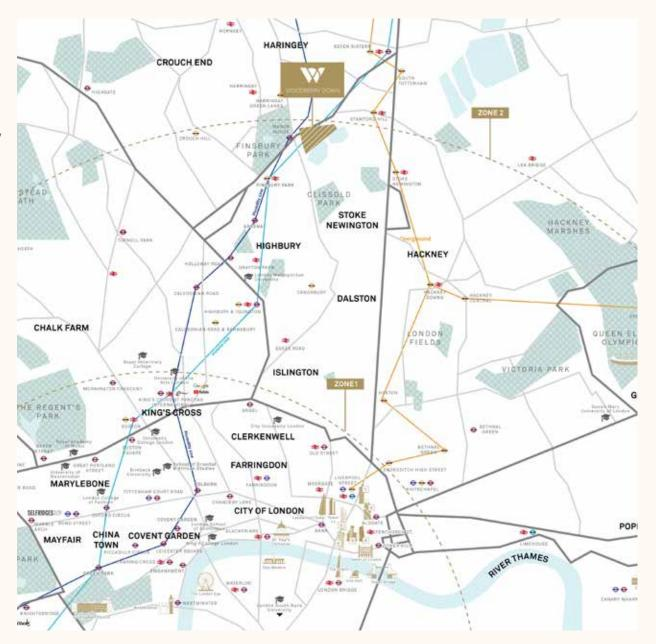
world class connections

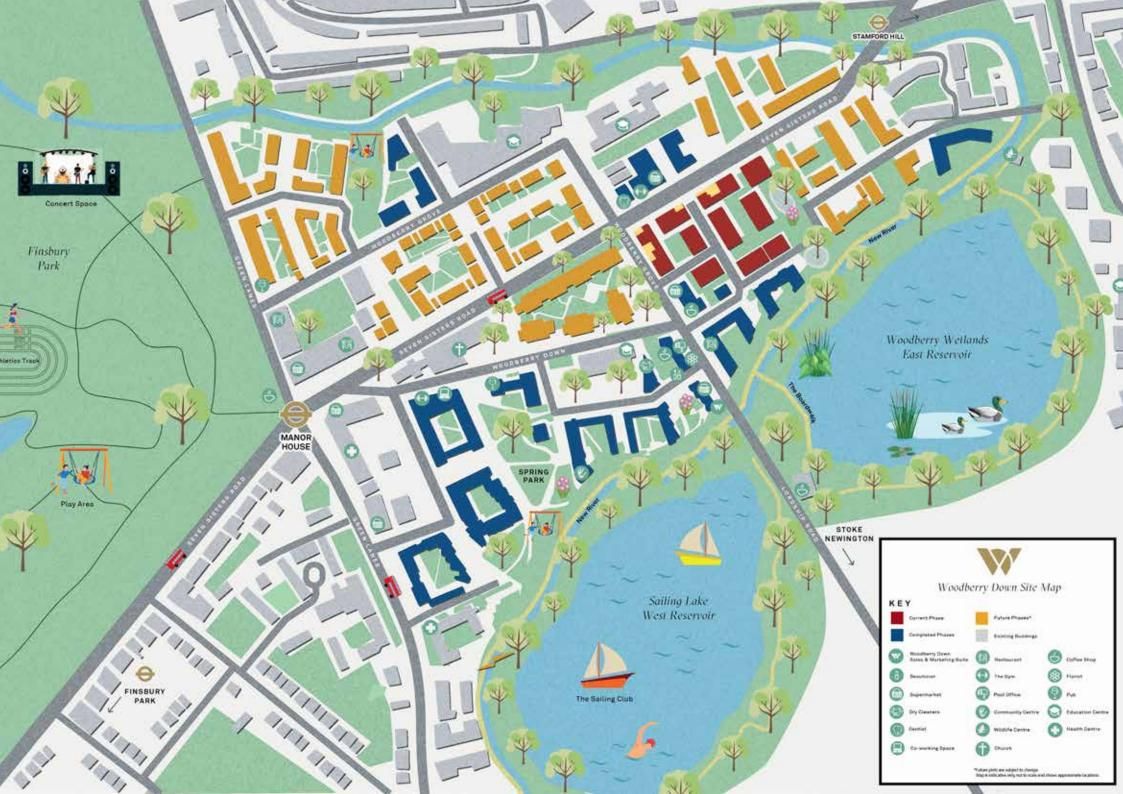
Underground (via picadilly line)

Finsbury Park	3 Minutes
Kings Cross St Pancras	10 Minutes
Covent Garden	15 Minutes
Hyde Park Corner	25 Minutes
Knightsbridge	30 Minutes
Heathrow	50 Minutes

Buses

Hackney Central - Euston	253
Aldgate - Caledonian Rd	254
Edmonton Green - Kings Cross Rd	259
Waltham Cross - Manor House	279
Aldgate - Tottenham Court Rd	N253
Waltham Cross - Trafalgar Square	N279





THE DETAILS

Woodberry Down - Phase 3

Woodberry Down is one of the largest and most talked about regeneration schemes in the London Borough of Hackney.

Phase 3 is the penultimate phase to complete Woodberry Grove high street feel and the commercial hub of the entire Woodberry Down regeneration.

The addition of new commercial spaces opens doors to a spectrum of opportunities, from retail ventures and gastronomic delights to service providers and creative enterprises. The commercial canvas now extends further, providing entrepreneurs and established businesses with the chance to be part of an evolving urban area.

With more than £1 billion investment, over the next 20 years the area will transform physically, socially and economically.

Uniquely located next to 42 acres of tranquil open waters of the Stoke Newington reservoirs, all whilst being a short walk to Finsbury Park and Manor House underground station, Woodberry Down is set to be one of the greenest places to live in London.

THE UNITS

Retail 3.A10	1,557 sq. ft
Retail 3.A30	1,237 sq. ft.
Retail 3.A40	1,148 sq. ft
Retail 3.B20	7,216 sq. ft





FURTHER DETAILS

Service Charge

The tenant will be responsible for the payment of service charge.

EPCs

EPCs available on request.

VAT

Please note that the property is elected for VAT. VAT will be payable on rent and service charges.

Tenure

New effective full repairing and insuring leases on terms to be agreed.

Quoting Rents

On Application

LISA

Class E

Legal and Professional Costs

All parties will be responsible for paying their own legal and professional costs.

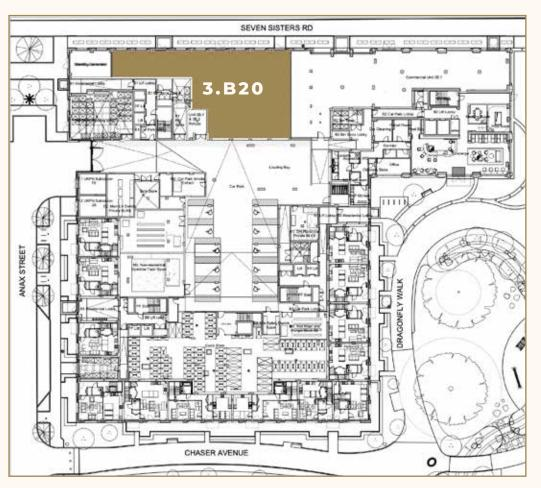
Technical Specifications

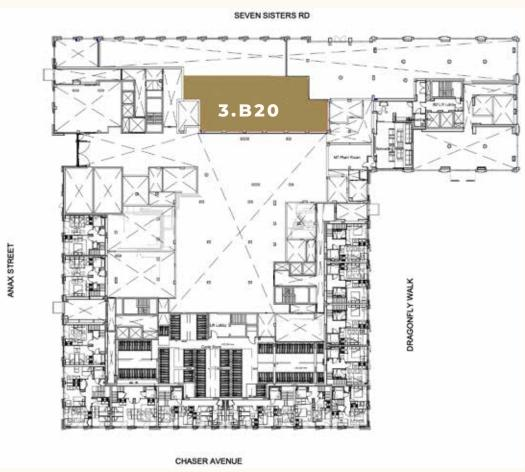
Full unit Technical Specifications available on request.

Business Rates

All units are to be assessed for business rates. All interested parties must rely on their own investigations to confirm this information.







GROUND FLOOR MEZZANINE





UNIT 3.A10 UNIT 3.B20 MEZZANINE



LIKE WHAT YOU SEE?

Get in touch with a member of our team...

CF Commercial

Alex Lowry 07801 966 825 alex@cfcommercial.co.uk

Gabi Drury 07800 857 056 gabrielle@cfcommercial.co.uk

These particulars are set out as a general outline only for the guidance of intended purchasers or lessees, and do not constitute part of, an offer or contract. All descriptions, dimensions, reference to condition and necessary permissions for use and occupation, and other details are given without responsibility and any intending purchasers or tenants should not rely on them as statements or representations of fact but must satisfy themselves by inspection or otherwise as to each of them. No person in the employment CF Commercial has any authority to make or give any representation of warranty in relation to this property. Computer Generated Images and proposed uses shown are for indicative purpose only and do not represent the finished specification of the units. All prices are net of VAT unless otherwise stated. Subject to Contract. October 2023.

