


UNIT 9, CRANE MEAD BUSINESS PARK, VIADUCT ROAD, WARE, SG12 9PZ











1,392-2,775 SQ FT

TO LET - NEW LEASE

lettings sales acquisition development investment

LOCATION:

DESCRIPTION:

This building stands within the modern Crane Mead Business Park which offers a range of 20 office/mid tech and industrial warehousing buildings close to the long established Marsh Lane area, wherein occupiers include Britannia Tusons, Arriva and Wood Bros. Both Glaxo Smith Klein and Herts Regional College are at either end of the High Street.

There is direct access out onto the A1170 London/Viaduct Road from where both the A414 and A10 are accessed within approximately 1 miles further distance via either the High Street or Amwell.

The London to Cambridge trunk road connects with junction 25 of the M25 approximately 10 miles to the south whilst the A414 provides eastward M11 connections at Harlow and westward A1M/M1 connections at Hatfield and beyond.

Ware town centre is within an approximate 5 minute walk offering a range of retail and restaurant facilities. The rail network is within a similar walking distance providing a London Liverpool Street service via Tottenham Hale with it's Victoria Line underground connections. London Stansted International Airport is accessed from the M11 junction at Bishops Stortford.

A modern commercial industrial warehousing and business unit of steel portal frame construction under a pitched insulated roof incorporating light panels.

The ground floor workspace is currently divided into two separate areas although is capable and achievable in single open plan fashion.

The first floor is currently laid out and utilised in a comfortable office fashion with a main central open plan workroom, a pair of demountable glazed partitioned directors rooms, a boardroom, small meeting room and kitchen.


Ground floor - 1,392 sq ft


First floor - 1,383 sq ft

Total - 2,775 sq ft

All floor areas and dimensions are approximate.

- * Air conditioning
- Perimeter trunking
- * Disabled WC
- Comms room
- * Floor coverings
- * Roller shutter access point
- Security and fire alarms (untested)
- * Allocated parking





lettings sales

les

acquisition

development

investment



TERMS: The whole to let on a new lease.

RENT: £28,000 per annum exclusive, i.e. a little over £10.00 per sq ft equivalent.

VAT: TBA.

SERVICE CHARGE: TBA.

EPC: TBA.

RATEABLE VALUE: TBA.

LEGAL COSTS: Each party are to be responsible for their own legal costs.

VIEWING: Strictly by appointment through Aaran Forbes (aaran@pwco.biz) or Tracey Gidley

(tracey@pwco.biz) on 01992 440744.

C4826





MISREPRESENTATION ACT

lettings

Paul Wallace Commercial for themselves and for the Vendors or Lessors of this property whose Agents they are give notice that:

- i. The particulars are set out as a general outline only for the guidance of intending purchasers or lessees and do not constitute the whole or any part of an offer or contract
- ii. All descriptions, dimensions, references to condition and necessary permissions for use and occupation and other details are given in good faith and are believed to be correct but any intending purchaser or tenants should not rely on them as statements or representations of fact but must satisfy themselves by inspection or otherwise as to the correctness of each of them
- iii. No person in the employment of Paul Wallace Commercial has authority to make or give any representation or warranty whatever in relation to this property whether in the particulars supplied or by any oral or written representation
- iv. Paul Wallace Commercial will not be liable, in negligence or otherwise, for any loss arising from the use of these particulars
- v. Rents and prices quoted in the particulars may be subject to VAT in addition

sales

acquisition

development

investment