

GEMINI

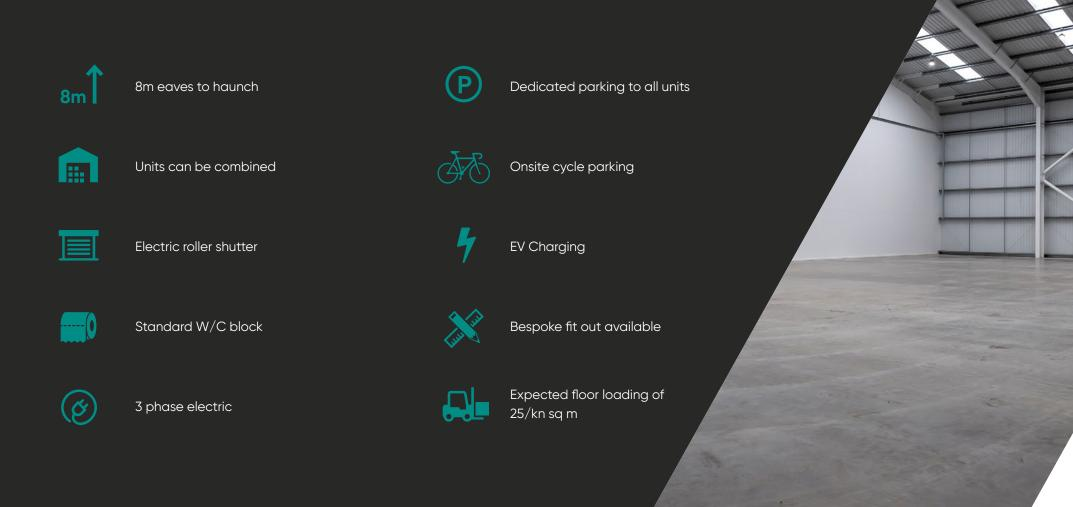
NEW BUILD INDUSTRIAL UNITS TO LET

From 5,066 sq ft (471 sq m) – 7,289 sq ft (677 sq m)

Gemini Point, Birchwood Drive, Bracken Hill Business Park, Peterlee, SR8 2RS

SPECIFICATION

Flexible industrial / warehouse units finished to a shell specification, with the key points highlighted below. We have the unique ability and opportunity for bespoke fit out and supplemental services and installations tailored to each individual requirement.



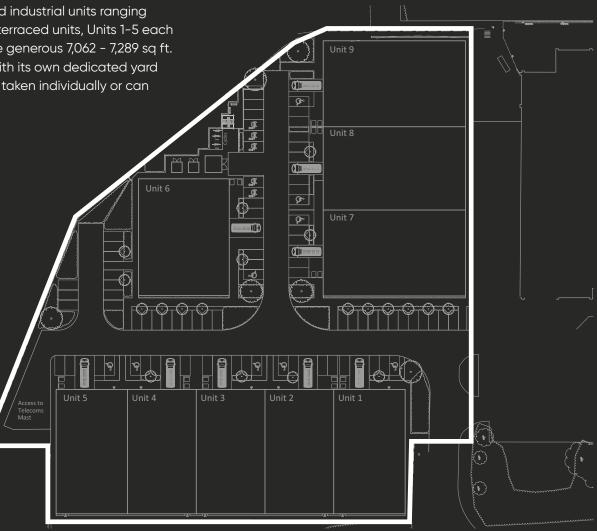




ACCOMMODATION

Gemini Point provides an array of brand new, medium sized industrial units ranging from 5,066 to 7,289 sq ft. Gemini Point offers two blocks of terraced units, Units 1–5 each providing 5,066 – 5,254 sq ft whist Units 7–9 provide a more generous 7,062 – 7,289 sq ft. Gemini Point is also home to a detached 6,292 sq ft unit with its own dedicated yard which is situated towards the rear of the site. Units can be taken individually or can be combined.

Unit 1	488 sq m	5254 sq ft
Unit 2	471 sq m	5066 sq ft
Unit 3	471 sq m	5074 sq ft
Unit 4	473 sq m	5088 sq ft
Unit 5	488 sq m	5254 sq ft
Unit 6	585 sq m	6292 sq ft
Unit 7	675 sq m	7271 sq ft
Unit 8	656 sq m	7062 sq ft
Unit 9	677 sq m	7289 sq ft



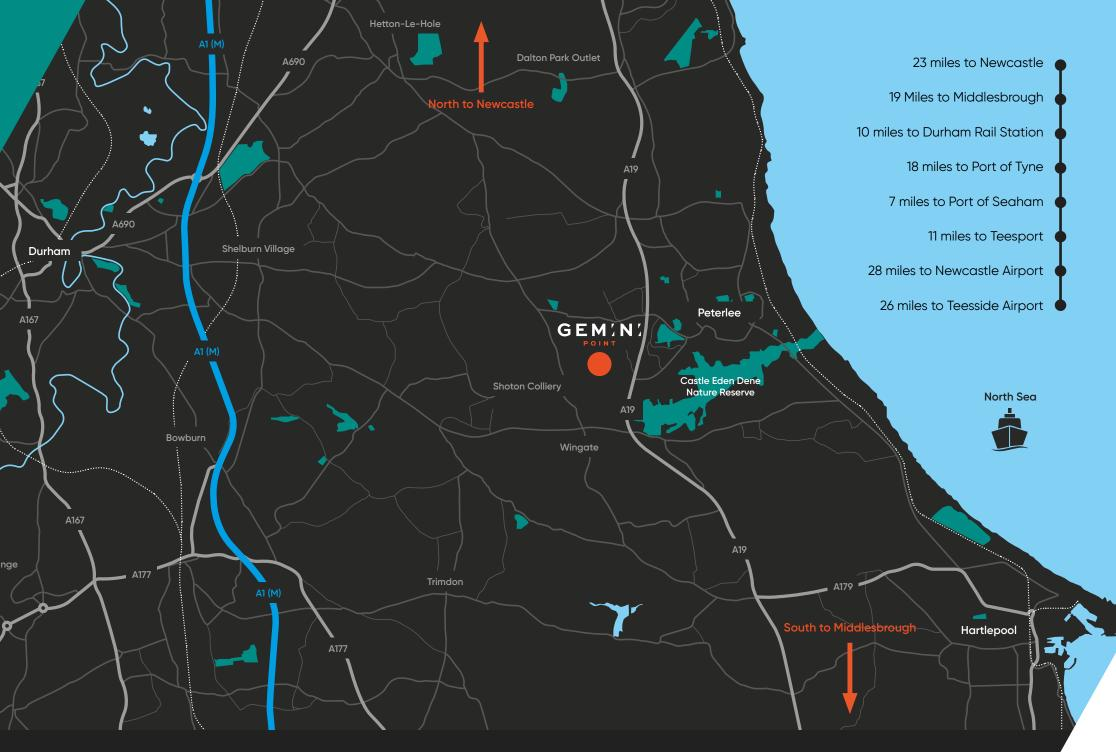
LOCATION

Peterlee continues to play a vital role in terms of attracting and retaining international business interests and fostering local entrepreneurial growth.

Its offer is based upon key sites for employment-generating businesses at North West and South West Industrial Estates (to the west of the A19) and the town centre itself. Peterlee is a well-established and prominent location for manufacturing and engineering businesses and is a prominent location in the North East property market for employment land and business premises. This offers a foothold in the market to capture new investment in the emerging renewables, advanced manufacturing and ultra low carbon industries. Bracken Hill Business Park provides modern, well-specified buildings in an attractive landscaped environment. It lies within the former East Durham Enterprise Zone, minutes from the A19 which runs through the town towards Sunderland. Access to the A1(M) is approx. nine miles West.



GEM Δ Ν Δ





NEW BUILD UNITS

GE

TENURE

The property will be leasehold on a full repairing and insuring basis subject to the terms agreed.

SERVICE CHARGE

The units will be attributed a service charge. Details of which will be available on request.

LEGAL COSTS

Each party will be responsible for their own legal costs incurred based on the transaction.

BUSINESS RATES

Business rates will be applicable and assumed rate level can be reviewed on application.

VAT

All figures quoted are exclusive of VAT, which will be payable.

RENTAL

Details are available upon applica



GEM ' Ν '

NEW BUILD INDUSTRIAL UNITS TO LET

From 5,066 sq ft (471 sq m) - 7,289 sq ft (677 sq m)

Gemini Point, Birchwood Drive, Bracken Hill Business Park, Peterlee, SR8 2RS

CONTACT US

If you're interested in Gemini Point please get in touch



0845 500 61 61 www.fi-rem.com

CHRIS MICHAEL

cmichael@fi-rem.com 07917 894 136

FI Real Estate Management Ltd (FIREM) for themselves and any joint agents, vendors or lessors of this property whose agents they are, give notice that (i) the particulars are set out as a genera outline only for the guidance of intending purchasers or lessees, and do not constitute, or any part of, an offer or contract; (ii) all descriptions, dimensions, references to condition and necessary permissions for use and occupation, and other details are given with all good faith without responsibility and any intending tenants should not rely on them as statements or representations of fact but most satisfy themselves by inspection or otherwise as to the accuracy (iii) no person in the employment of FIREM or any joint agency has any authority to make or give any representations or warranty whatever in relation to this property. **February 2024**.