



## WAREHOUSE UNIT 96,979 SQ FT (9,009.64 SQ M)

SPECIFICATION

24 hour security and barrier controlled access



8No. electric level loading doors



Clear height 6.8 metres



3 phase electrical power



Open plan CAT A office and warehouse office with comfort cooling and heating



WCs / washrooms



Stub services for additional warehouse accommodation



Mains water supply





SITUATION SPECIFICATION ACCOMMODATION GALLERY LOCATION CONNECTIVITY FURTHER INFORMATION







# OPEN PLAN CAT A OFFICES ON EACH FLOOR

#### ACCOMMODATION

AREA	SQ FT	SQ M
Warehouse	93,420	8,679
Ground floor office	1,779.5	165.32
First floor office	1,779.5	165.32
TOTAL	96,979	9,009.64







SITUATION SPECIFICATION ACCOMMODATION GALLERY LOCATION CONNECTIVITY FURTHER INFORMATION **32** 

//wizard.slams.slowly

### TRIUMPH BUSINESS PARK IS A 60 ACRE (24.281 HA) MAJOR STORAGE/ DISTRIBUTION LOCATION





#### LOCATION

Triumph Business Park is a 60 acre (24.281 hectares) major storage / distribution location strategically located close to Liverpool John Lennon Airport and comprises approximately 800,000 sq ft (74,322 sq m) of business space in a secure environment.

The Park has 24-hour access with a security lodge and barrier at the entrance. Nearby key local amenities include the expanding Liverpool John Lennon Airport. Liverpool South Parkway transport interchange is 1 mile to the North and provides a choice of destinations all over Merseyside with links to Birmingham and London Euston. There are various thriving retail communities in the area including Mersey Retail Park with major high street names such as Marks & Spencer. M&S Simply Food, B&Q & Next amongst others.

Triumph Business Park is located less than 1 mile from Liverpool John Lennon Airport and within 25 miles of Manchester International Airport



#### CONNECTIVITY



Liverpool John Lennon Airport provides routes across Europe and North America by 20 different operators and is one of the fastest growing airports in the UK both in freight and passenger numbers.



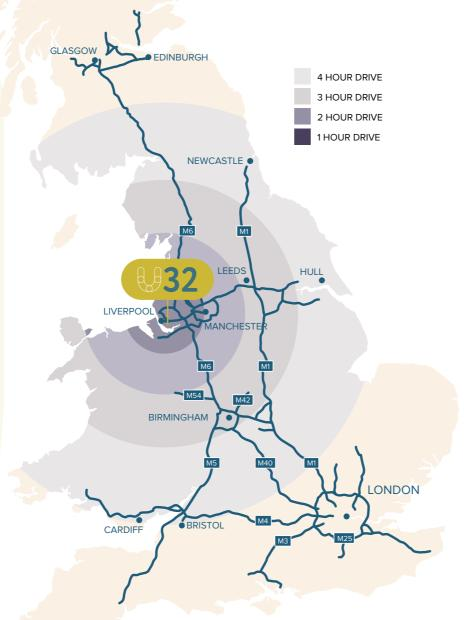
#### RAIL

Liverpool South Parkway is a flagship transport interchange with a park and ride facility as well as integrated transport links to Liverpool John Lennon Airport and the City centre.

Connections are also available to Manchester, Yorkshire, the Midlands and Crewe. Liverpool Lime Street also offers main line services to Manchester Piccadilly, London Euston and the rest of the UK network.



Located on the A561 (Speke Boulevard), ideally located for immediate access to the M62, M57 and M6 which in turn links with the rest of the country's motorway network. Regular bus services are also available.




#### CONNECTIVITY

Speke Boulevard (A561 dual carriageway) links to the national motorway network, M62, M6, M56, M53 and M57.

Garston Docks & Railfreight Terminal	1 mile
M62 Junction 6	7 miles
Liverpool City Centre	8 miles
Port of Liverpool & L2	12 miles
M56 Junction 12	12 miles
M62/M6 Intersection Junction 10/21(a)	18 miles
Manchester	35 miles
Birmingham	95 miles
Hull	125 miles
London	210 miles



# EXCELLENT COMMUNICATIONS LINKS VIA THE M62, M57 AND M58 MOTORWAYS



#### **RATES**

Tenants will be responsible for the payment of business rates.

#### **SERVICE CHARGE**

A service charge is payable for general maintenance of the common areas of the estate, security etc.

#### VAT

All rents and prices quoted are subject to vat at the prevailing rate.

#### **RENT**

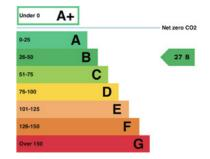
On application.

#### **TERMS**

The premises are available on the basis of a new full repairing and insuring lease for a term of years to be negotiated.

#### **EPC**

The Unit has an EPC rating of B, expiring in 2032.



#### FURTHER INFORMATION

#### **CBRE**

Darren Hill DD: 07590 485 287 E: darren.hill2@cbre.com

#### **B8RE**

Alex Perratt DD: 07951 277 612 E: alex@b8re.com

#### B8RE

Jon Thorne DD: 07738 735632 E: jon@b8re.com







**32**