

## **Trade City Manchester**

TO LET | Manchester M8 8BB

- > 9 new trade / industrial units
- > 3,747 sq ft 23,565 sq ft





The scheme is situated in a highly prominent position off Elizabeth Street near to the corner of Cheetham Hill Road (A665) in Manchester, less than half a mile from Manchester City Centre and with immediate access to the inner city Ring Road.

## Manchester Victoria station and Victoria tram stop are within close proximity to the scheme providing excellent public transport links within Greater Manchester and further afield to the region. A665 M602

**Manchester Victoria** 

only a 10 minute walk



## Accommodation

	Sq m	Sq ft
<b>Unit 1</b>	348	3,747
<b>Unit 2</b>	1,501	16,158
Ground	1,352	14,558
First	149	1,600
Unit 3	2,189	23,565
Ground	1,979	21,300
First	210	2,265
<b>Unit 4</b>	618	6,660
Ground	478	5,148
First	140	1,512
<b>Unit 5</b>	601	6,472
Ground	469	5,049
First	132	1,423
Unit 6	855	9,200
Ground	675	7,264
First	180	1,936
Unit 7	685	7,367
Ground	537	5,777
First	148	1,590
Unit 8	699	7,524
Ground	549	5,908
First	150	1,616
<b>Unit</b> 9	1,194	12,855
Ground	1,079	11,615
First	115	1,240



## **Specification**



Floor loading 50kN sq m



Electric loading doors



Grade A fitted offices (on selected units)



8.5m clear eaves height



Dedicated yard and car Parking



Units can be combined



**Fibre** broadband



High quality exterior finish



Class B2 & B8 use



soft landscaping



Renewable technology



Target EPC Rating - A



Solar PV panels



Electric vehicle charging



estate

## **Grade A**

With comfort cooling as standard

offices



Enhanced cladding and insulation







The units are available to lease on a fully repairing and insuring basis. Rents and further information are available on request.



**Built for your business** 



## **Environment**

Our Trade City and Logistics City concepts have evolved to be market leading in terms of environmental credentials, ensuring our developments, and the materials used, are sustainable.

From the initial design through to the final completion, our units are built with sustainable materials and energy efficient features, ensuring a lower environmental impact as well as reduced end-costs for the user.



Target BREEAM rating Excellent



Cycle storage



Electric vehicle charging



Energy efficient LED lighting



Target EPC Rating - A



Life Cycle Analysis (LCA)



Responsibly sourced materials



Efficient building performance



15% Warehouse and roof lights



soft landscaping



Solar PV panels



Renewable technology





# Trade City Manchester occupies a prime trade and urban logistic location serving both Manchester City Centre and the Greater Manchester area.

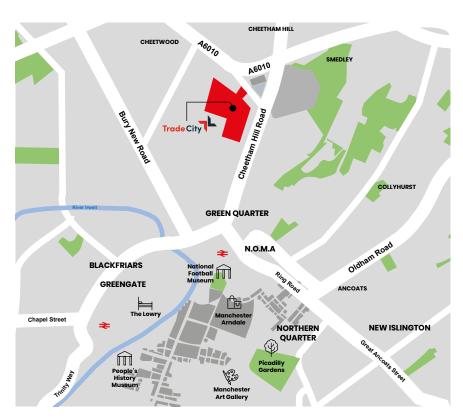


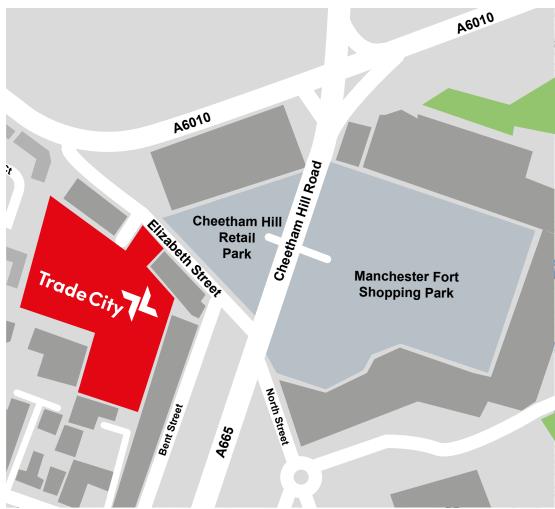
#### **Travelling by road**

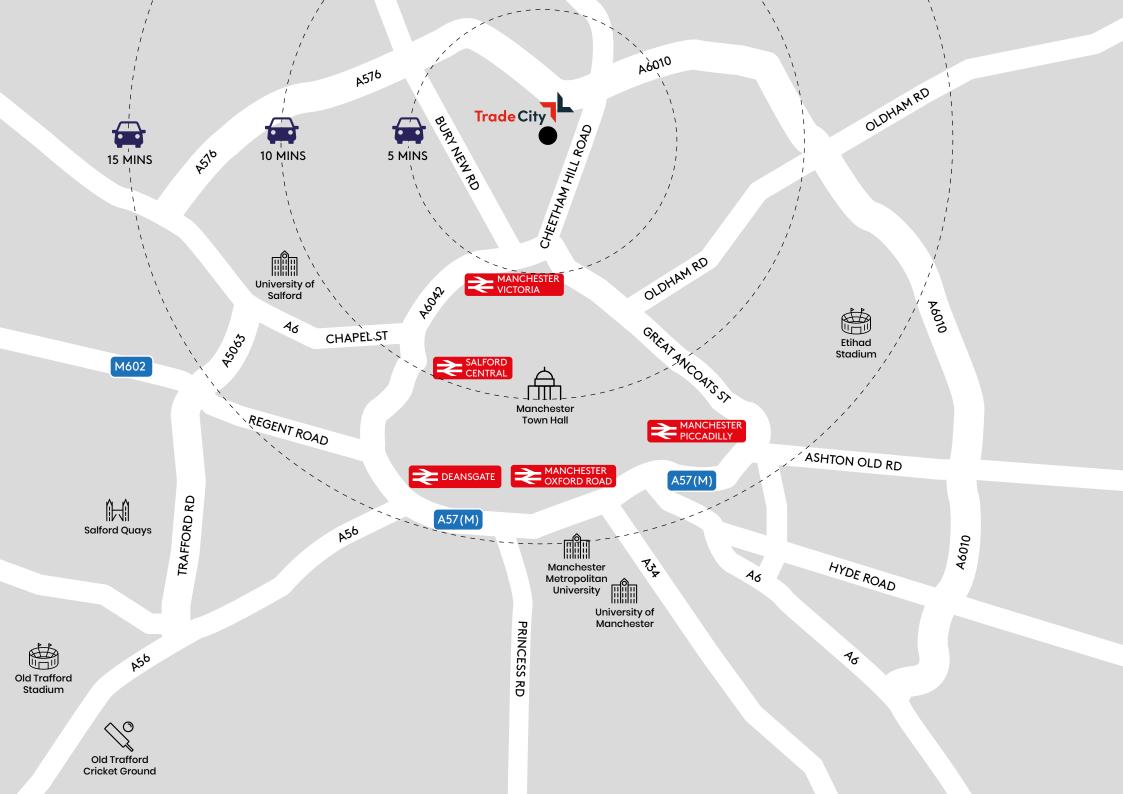
- Fast access to M60 and M62
- > 35 mins from Manchester Airport

#### Travelling by rail & Metrolink

Manchester Victoria is only a 10 minute walk where both National Rail and Metrolink can be accessed.







## **Travel Distances**

### **HGV** (Drive times)

Destination	Miles	Time
Manchester Victoria	1.0 miles	6 mins
Manchester City Centre	1.5 miles	8 mins
A57(M)	2.4 miles	13 mins
M602(J3)	3.1 miles	17 mins
M60 (J19)	4.0 miles	14 mins
M62 (J19)	4.5 miles	18 mins

#### Ports (by HGV)

Liverpool 35.1 miles 61 mins

### Airports (by HGV)

Manchester 10.4 miles 30 mins

#### **HGV** drive times



\*All figures are approximate values based off Google maps and may include tolls and restricted roads. Figures based off the fastest route suggested.



## **Agents**



#### **Paul Cook**

M 07793 119 221 E paul.j.cook@cbre.com



#### John Sullivan

M 07702 908353 E John.Sullivan2@colliers.com

All statements contained within these particulars are believed to be correct but their accuracy is not guaranteed nor do they form part of any contract or warranty. Unless specified to the contrary, interested parties should note the following: All dimensions, distances and floor areas are approximate and are given for guidance purposes only. October 2023.







