

CROSSWAYS 241 240,884 sq ft distribution warehouse Crossways Commercial Park, Dartford, DA2 6QS

# Logistics space for easy access



Benefitting from a prime location adjacent to Junction 1a of the M25, Crossways Commercial Park provides 26.8 acres of market-leading distribution and logistics space, offering customers fast access to Central London and the national motorway network.

Available now, the development provides a leasing opportunity of 240,884 sq ft, ready for bespoke customer fit-out.

Large consumer reach

Access a population of 21.7 million people within a two-hour HGV drivetime<sup>1</sup>

World-class logistics network Benefit from proximity to the UK's largest airports and ports

Strategic location Enjoy direct access to the M25, one mile from the site

Excellent public transport links Benefit from bus and rail routes directly serving the park

<sup>1</sup>Source Esri and Michael Bauer Research

# VIEW FROM ABOVE





## MARKET-LEADING SPECIFICATION

Crossways 241 provides 240,884 sq ft of high quality warehouse space, developed to a BREEAM 'Excellent' specification.

Benefitting from a generous 18m clear internal height and 55m yard depth, the property has been designed to offer flexibility and maximise operational efficiency.







## SITE PLAN AREA SCHEDULE

	sq ft	sq m
Warehouse	219,571	20,398
Undercroft	5,435	505
GF, 1F and 2F offices	13,402	1,245
Two storey hub office	5,090	472
Plant room / store	2,512	233
Gatehouse	309	28
TOTAL	240,884	22,378



Warehouse space

## SETTING A **BENCHMARK FOR ESG**

Integrating sustainability into the design, construction and operation of our properties works best when it aligns with our customers' needs.

Crossways 241's market-leading specification is designed to reduce energy use, mitigate climate risk and boost biodiversity, and includes the following features:













## POWERED BY RENEWABLES

We are increasing our investment in on-site renewables as we work with our customers to deliver smart energy solutions.

Crossways 241 features a full rooftop array of solar photovoltaics (PV), providing 1,030 kWp of clean energy.

With automation and increasing use of technology placing greater demands on energy usage, PV provides our customers with the opportunity to benefit from the latest in solar technology, offering low cost clean energy that can meet their operational needs.

Realise significant energy cost savings over your property's lease term

Reduce your operational carbon footprint

Achieve greater cost certainty, minimising your exposure to grid energy price inflation


Purchase your energy at a discount to market pricing


Meet your corporate sustainability objectives, including ESG targets.

#### How does it work?

As building owner, Goodman funds, installs and operates the solar PV installation.

Goodman is responsible for the ongoing operation and maintenance of the proposed system over the lifetime of the lease. Ongoing system monitoring will also be provided, giving customers full visibility of data and access to real-time performance information.





# DRIVETIMES

# ROAD

M25 (J1a)	1 mile
Ebbsfleet International Railway Station	5 miles
M20 (J1)	7 miles
Central London	22 miles

#### 

London City Airport	18 miles
London Gatwick Airport	35 mile
London Stansted Airport	37 miles
London Heathrow Airport	56 mile

# DORTS

Port of Tilbury	12 miles
London Gateway	14 miles
London Thamesport	24 miles
Port of Sheerness	43 miles
Channel Tunnel	53 miles
Port of Dover	59 miles
Harwich International Port	71 miles
Port of Felixstowe	78 miles

Source: Google Maps

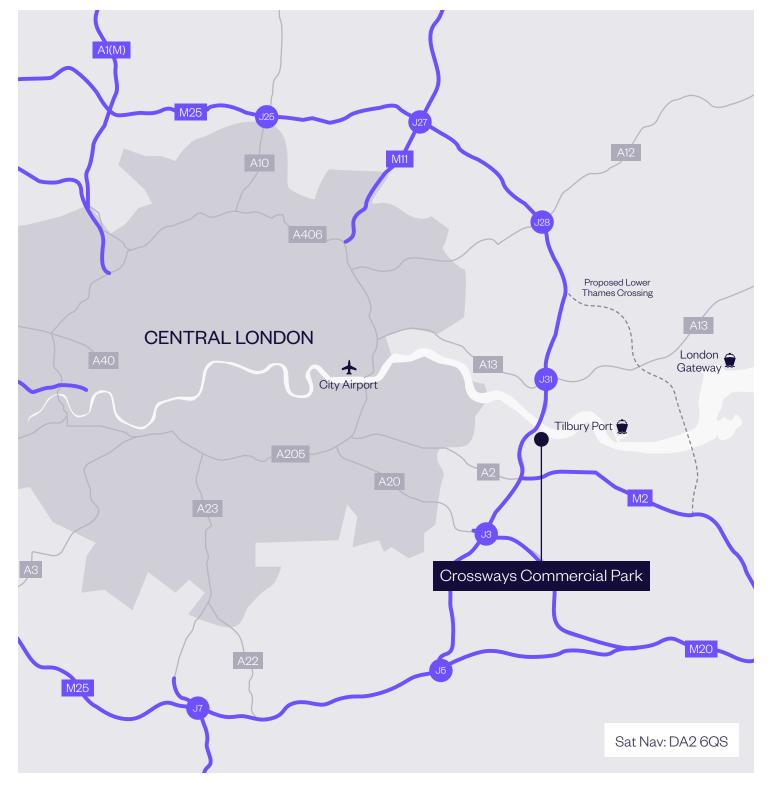
#### LOCATION Clipper Boulevard, Dartford, DA2 6QS

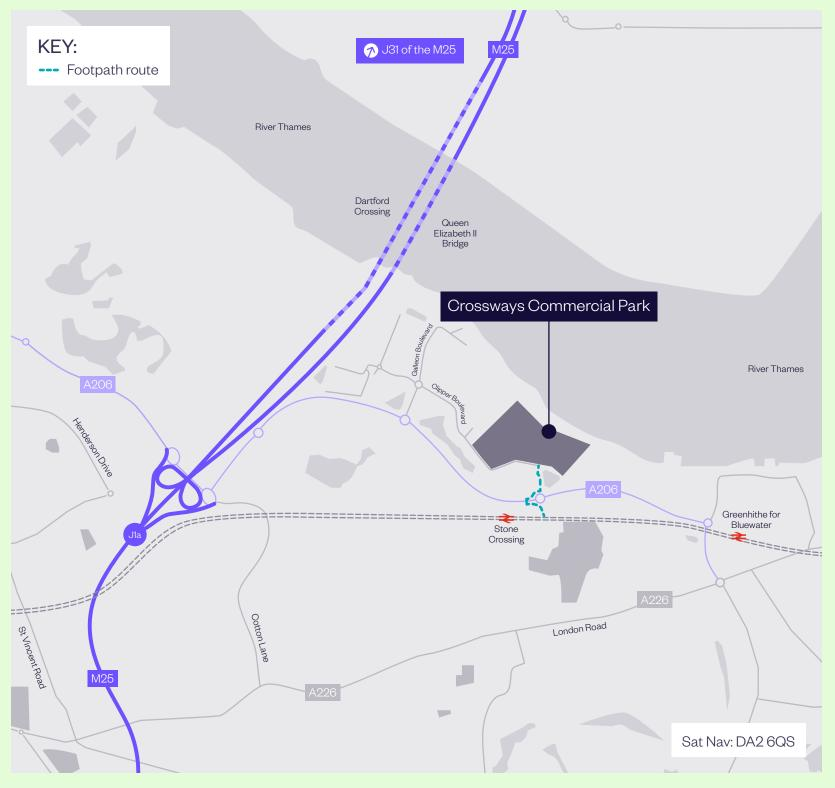
Ideally placed to serve London and the South East, Dartford is home to some of the largest companies within the transportation and logistics sector.

Local occupiers include John Lewis, Kuehne+Nagel, ASDA, Sainsbury's, Europa, DHL and Yodel, all benefitting from the location's excellent transport links and the park's direct access to the M25 (J1a).

London is within a 22-mile drive and can be accessed via the A2, A20 and A13, while the proposed Lower Thames Crossing will create a new link between the A2 and the M25, providing more than 90% additional road capacity across the Thames east of London.

The Channel Tunnel, Port of Dover and London Thamesport are all within easy reach, with the A12 providing convenient access to the ports of Harwich and Felixstowe.





## ACCESSIBILITY

#### Bus

The area benefits from excellent public transport links, including the Fastrack bus service, which links Dartford, Bluewater, Ebbsfleet and Gravesend.

#### Rail

Two mainline railway stations are within close proximity (Greenhithe and Stone Crossing) and provide direct access to London, while Ebbsfleet International Railway Station is easily accessible by car and offers a high-speed service to London St Pancras (17 minutes).

#### Walk / cycle

The development has also been designed to include cycle and pedestrian links to the local road and footpath network. This includes dedicated routes along the A2O6 and the riverside, connecting Crossways Business Park with Dartford town centre (to the west) and Greenhithe (to the east). A new footpath linking to Claire Causeway also provides a shortcut to those travelling to and from Stone Crossing Station.

# AMENITY

Spanning more than 300 acres, the wider business park setting offers companies and their employees excellent facilities as well as a high quality working environment with green open space, lakeside walks and several food and beverage outlets.

#### Hotels Hilton Hote

Hilton Hotel, Holiday Inn Express, Travelodge and the Campanile Hotel



#### Food and beverage

Costa, The Wharf, Lakeview 360 and Burger King

#### Shops

Crossways Mini Store, Asda superstore and Bluewater Shopping Centre











# CONTACT US

#### **ENQUIRE NOW**



Dominic Whitfield dwhitfield@savills.com 07870 555 936

Harry Stoneham harry.stoneham@savills.com 07870 999 263



Akhtar Alibhai akhtar.alibhai@colliers.com 07909 684 801

Tim Harding tim.harding@colliers.com 07860 180 328

### CBRE

Richard Seton-Clements richard.setonclements@cbre.com 07710 319 574

Hannah Stainforth hannah.stainforth@cbre.com 07500 990 467

#### 0203 426 0800 | crosswayscp.com | uk.goodman.com

This document has been prepared by Goodman Logistics Developments (UK) Limited (registered in England with company number 3921188) ("Goodman") for general information purposes only. Whilst every care has been taken in relation to its accuracy, no warranty of accuracy is given or implied. Images used in this document have been included for the purposes of enabling you to visualise the development concepts. Further, you should obtain your own independent advice before making any decisions about any of the properties referred to in this document. These particulars are believed to be correct at publication date (April 2023), but their accuracy is no way guaranteed neither do they form part of any contract. All areas, distances and travel times are approximate.

