

Waldon House - O | Mandale Business Park

💡 Belmont Industrial Estate, Durham, DH1 1TH


Waldon House - O | 3,780 sq ft

Modern industrial space available now

This space is well suited for a range of business needs, including light industrial, storage and distribution and leisure.

The unit benefits from a kitchen, WC facilities, 24 hour access and extensive car parking.

Location wise, the site is a well landscaped industrial estate that sits within the larger industrial area of the Belmont Industrial Estate, and offers excellent access to the A1 (M).





(🗸



Occupational Costs

	Per Annum	Per Sq Ft
Rent	£22,700.00	£6.01
Rates	£8,592.50	£2.27
Maintenance Charge	£3,800.00	£1.01
Insurance	£756.00	£0.20
Total Cost	£35,848.50	£9.48

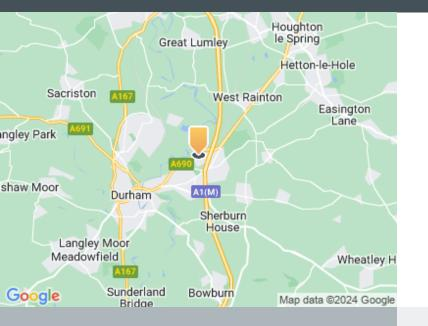
rates payable only. Confirmation of rates payable should be sought from the Valuation Office ba.gov.uk). Units with a Rateable Value of less than £15,000 per annum may be eligible for ful usiness Rates Relief. To find out if you qualify please ief or read our rates blog

+440 808 169 7554

For more info please visit: unit.info/UIP0102004

Waldon House - O | Mandale Business Park

Belmont Industrial Estate, Durham, DH1 1TH



Additional Information

Planning Class	General Industrial	
Lease Summary	The unit is available on flexible terms. Please speak to a member of our team for more information	
Viewings	Strictly by prior appointment.	
Legal Costs	Each party will be responsible for their own legal costs incurred.	
EPC	C (56)	



enquiries@industrials.co.uk +440 808 169 7554

www.industrials.co.uk

Follow us

y in



Mandale Business Park is strategically located at Junction 62 of the A1(M), with access off the A690 which connects Durham City (2 miles to the west) with Sunderland (8 miles to the east). Newcastle City Centre is approximately 14 miles to the north.

Road

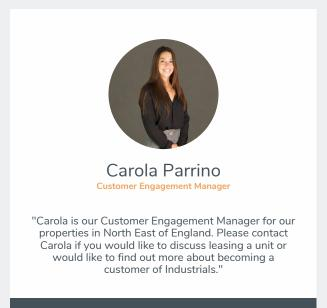
Strategically located at Junction 62 of the A1(M), with access off the A690 which connects Durham City (2 miles to the west)



Airport Newcastle International Airport is 24 miles away

Rail Strategically located at Junction 62 of the A1(M), with access off the A690 which connects Durham City (2 miles to the west)

Key Contact





For more info please visit: <u>unit.info/UIP0102004</u>

+440 808 169 7554