

DRAKEHOUSE CRESCENT, SHEFFIELD, S20 7JG

WWW.ERGOPARKSHEFFIELD.CO.UK



UNDER CONSTRUCTION - PRACTICAL COMPLETION Q1 2022

TO LET

A NEW INDUSTRIAL WAREHOUSE DEVELOPMENT OF 4 UNITS FROM 25,250 SQ FT TO 80,250 SQ FT (2,346 SQ M TO 7,455 SQ M)

DRAKEHOUSE CRESCENT, SHEFFIELD, S20 7JG





Overview

Ergo Park is a new 4 unit industrial development ideally located at Drakehouse, an established commercial location. The units will be of steel portal frame construction with profile metal sheet elevations and insulated profile metal sheet roofs, designed to meet the modern occupiers' requirements.

Features

BREEAM RATING:



EPC A RATING



ELECTRIC
CHARGING POINTS



GRADE A OFFICES



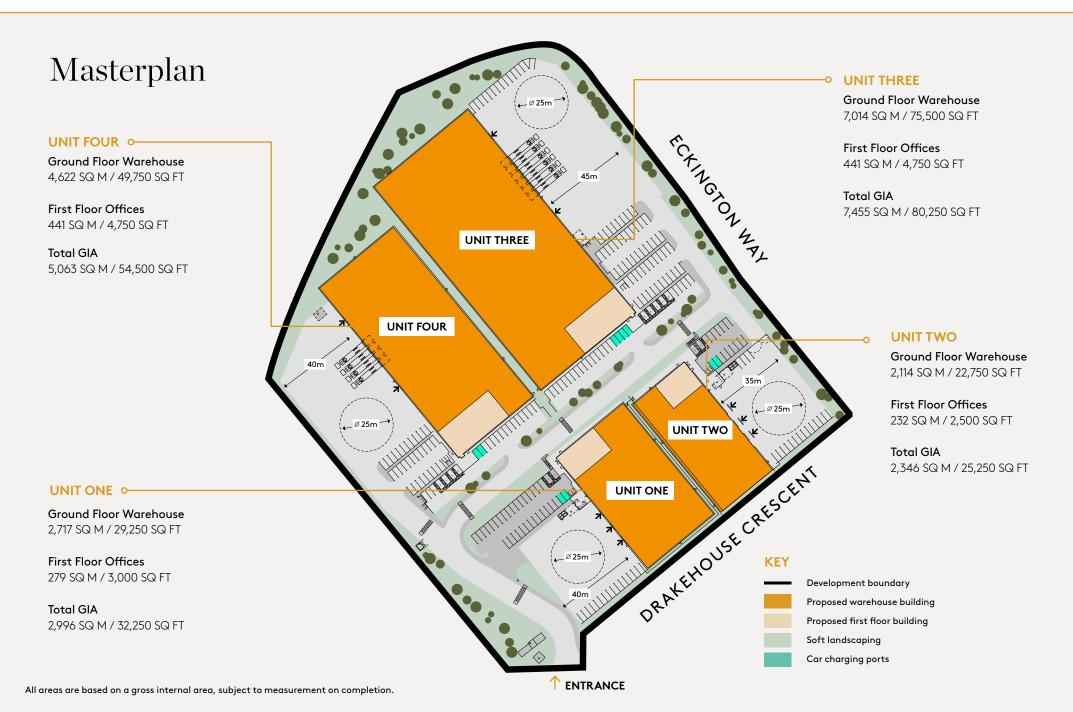
SECURE YARDS OF 35 – 45M



9 - 12M TO HAUNCH

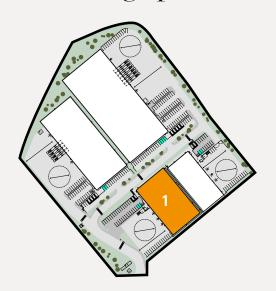
DRAKEHOUSE CRESCENT, SHEFFIELD, S20 7JG





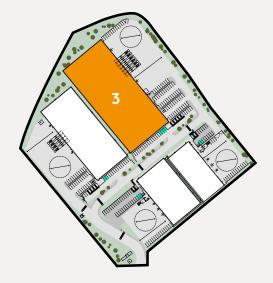


Building specification



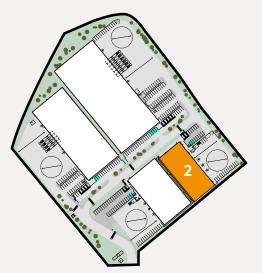
UNIT ONE

10m to Haunch
40m Yard depth
3 Ground Level loading doors
Grade A first floor office
41 Car Parking Spaces
- incl 2 electric charging points
& 2 Motorcycle bays



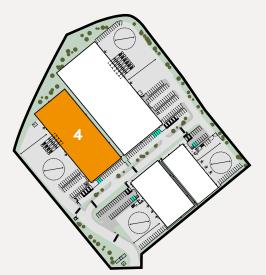
UNIT THREE

12m to Haunch
45m Yard depth
6 Dock Level loading doors
2 Ground level loading doors
Grade A first floor office
88 Car Parking Spaces
- incl 4 electric charging points
& 2 Motorcycle bays



UNIT TWO

9m to Haunch
35m Yard depth
3 Ground Level loading doors
Grade A first floor office
32 Car Parking Spaces
- incl 2 electric charging points
& 2 Motorcycle bays



UNIT FOUR

10m to Haunch
40m Yard depth
4 Dock Level loading doors
2 Ground Level loading doors
Grade A first floor office
62 Car Parking Spaces
- incl 2 electric charging points
& 2 Motorcycle bays

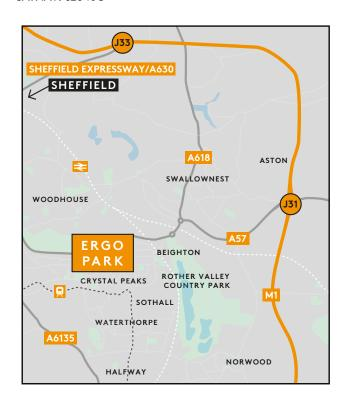
DRAKEHOUSE CRESCENT, SHEFFIELD, S20 7JG

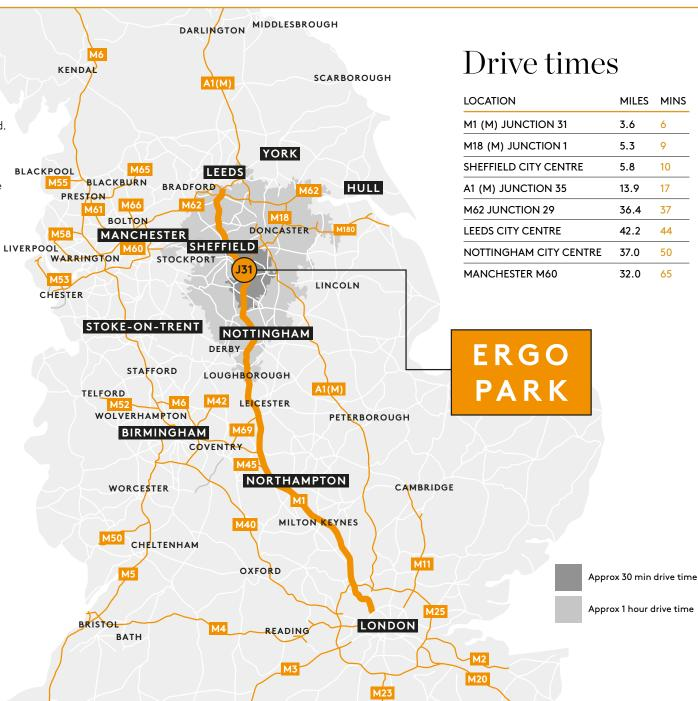


Location

Ergo Park, Sheffield is prominently located adjacent to the Drakehouse & Crystal Peaks Retail Parks in Waterthorpe, Sheffield. The site is accessed from Drakehouse Crescent via the B6053, which in turn directly links to the A57. The A57 links to central Sheffield approximately 5 miles north west and Junction 31 of the M1, 3 miles to the east. Nearby occupiers include Asda, Wickes, Argos, South Yorkshire Police, Panache Lingerie, Abbey Glen and Direct Cars. The area is well served by public transport with a number of bus services and the Supertram running close by.

SATNAV: S20 7JG







DRAKEHOUSE CRESCENT, SHEFFIELD, S20 7JG

WWW.ERGOPARKSHEFFIELD.CO.UK

Planning

The units are suitable for production and distribution uses. (Class E, B2 & B8)

EPC

An EPC Certificate will be provided on completion of each unit.

Terms

The units are available to let on new full repairing and insuring leases for terms to be agreed. Rent on application.

VAT

All figures are subject to VAT where applicable.

Services

All mains services will be available for connection to the unit including, 3 phase electricity, gas, mains water and drainage.

Contact





ANDY HALL

07824 525821 andy.hall@m1agency.co.uk

HENRY WATSON

07951 267446

henry.watson@m1agency.co.uk

REBECCA SCHOFIELD

07795 237286

rebecca.schofield@knightfrank.com

JOHN JARMAN

07776 172123

john.jarman@knightfrank.com



MISREPRESENTATION ACT: M1 Agency & Knight Frank LLP act for themselves and for the vendors or lessors of this property, whose agents they are give notice that: a) all particulars are set out as general outline only for the guidance of intending purchasers or lessees, and do not comprise part of an offer or contract: b) all descriptions, dimensions, references to condition and necessary permissions for use and occupation, and other details are given in good faith and are believe to be correct but any intending purchasers or tenants should not rely on them as statements or representations of fact but must satisfy themselves by inspection or otherwise as to the correctness of each of them. c) no person in the employment of M1 Agency & Knight Frank LLP has any authority to make any representation of warranty whatsoever in relation to this property. Identity June 2021