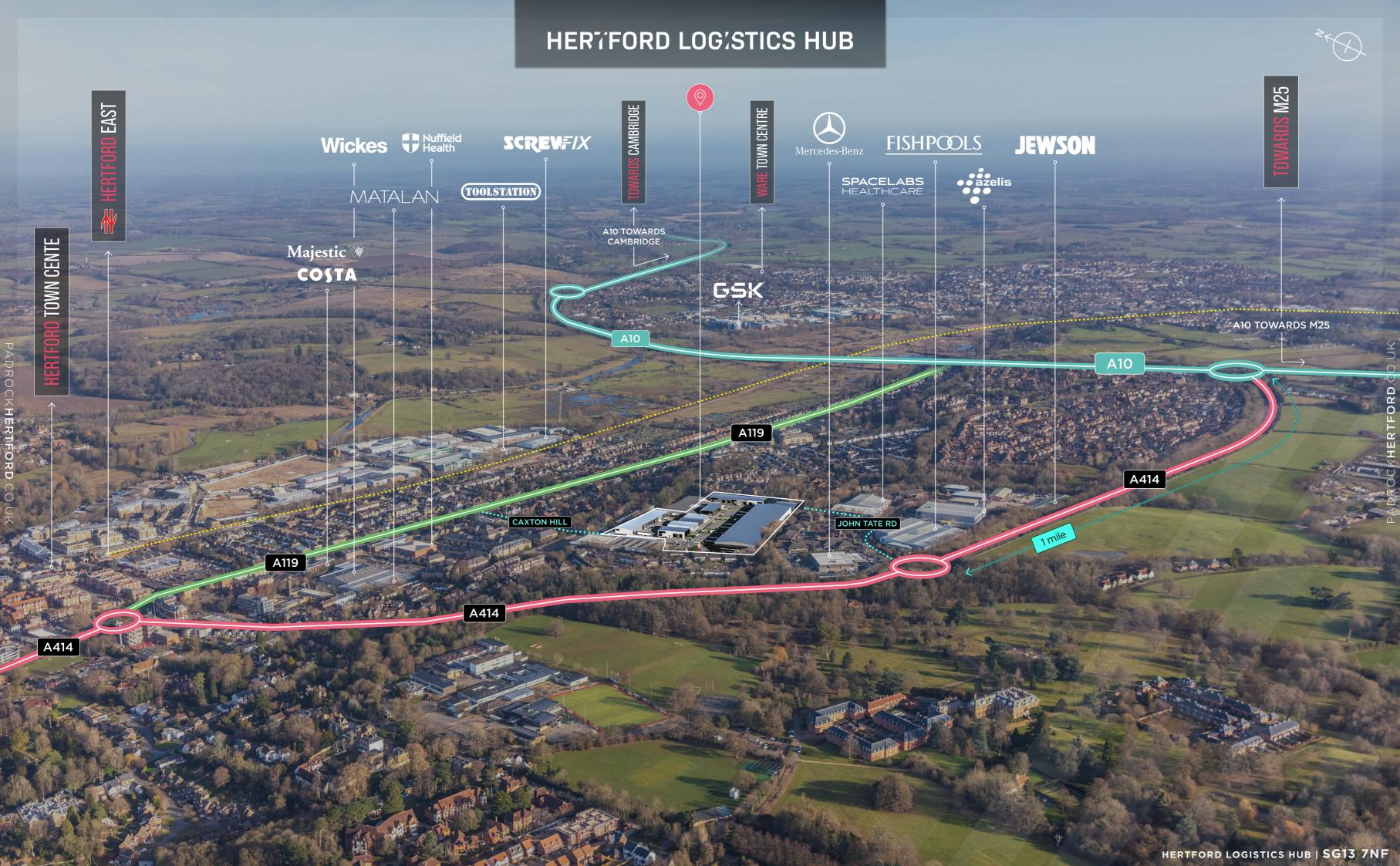
HERTFORD LOGISTICS HUB

TO LET | HIGH QUALITY NEW & REFURBISHED INDUSTRIAL / DISTRIBUTION WAREHOUSES





REFURBISHED UNITS

PHASE ONE FROM JUNE 2023

Phase One comprises seven existing high-quality facilities to be extensively refurbished. The units range from 5,834 to 9,483 sq ft, arranged in opposing terraces benefiting from generous parking provision, delivered to a Grade-A specification. Units can be taken in isolation or in combination to suit individual occupier requirements.

The first three units of this exciting scheme will be delivered from June 2023.



Eaves Height



3 Phase Power Supply



Yards



Level Access **Loading Doors**



4m High **Loading Doors**



EPC Rating Minimum 'B'



EV Charging Ready



Grade A Specification



1st Floor Offices



LED Lighting



45 Minute Commute To Central London



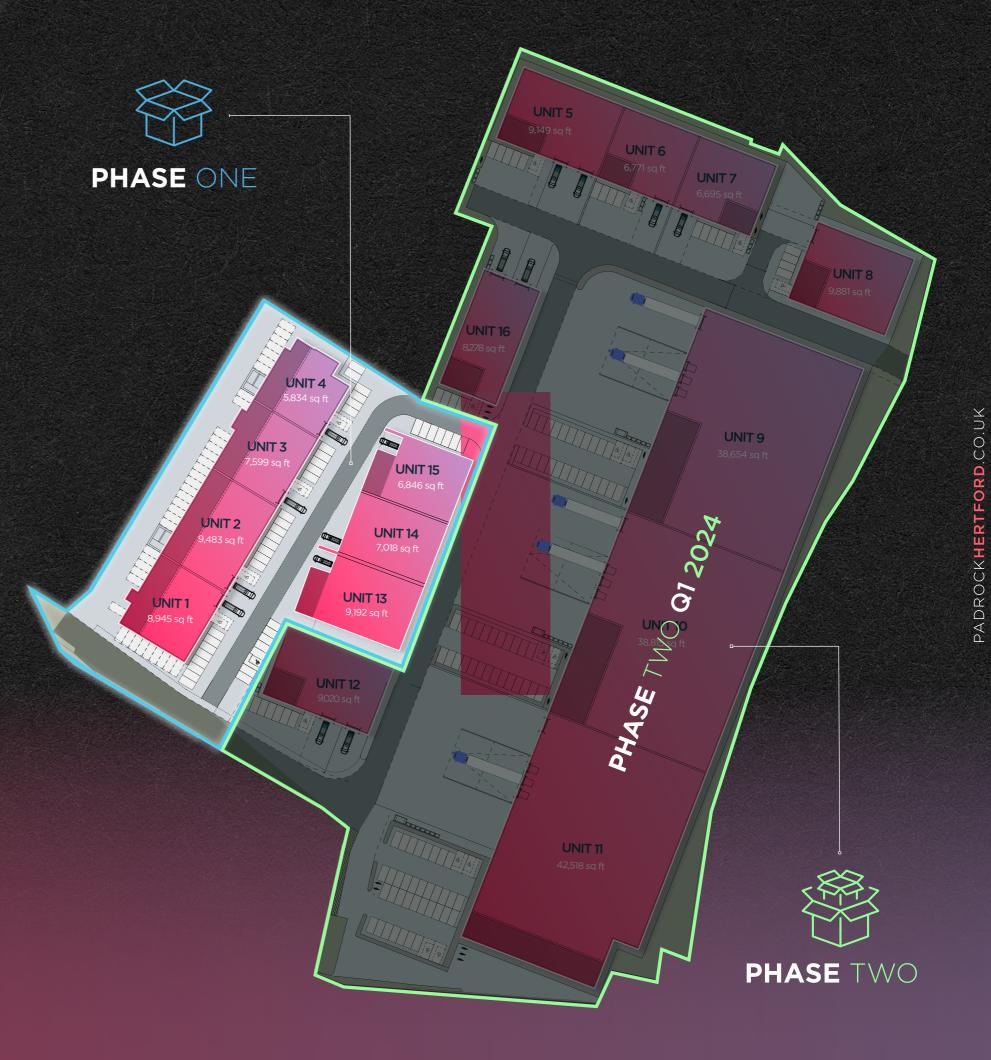
Scheme



Available



Ability To Combine Units





BRAND NEW

PHASE TWO Q1 2024

Phase Two comprises a total of 169,781 sq ft; consisting of 9 prime brand-new individual units ranging from 6,695 to 42,518 sq ft. Units are available in isolation or in combination to suit individual occupier requirements providing unrivalled flexibility up to 119,987 sq ft.

The scheme incorporates the highest standards of design and offers self-contained, secure sites with generous parking provision and enhanced ESG credentials - all delivered in an attractive Grade-A environment.

Phase Two of this exciting scheme will be delivered in Q1 2024.



8 – 12m **Eaves Height**



3 Phase Power Supply



5-35m Yards



35-50 kN/sqm



Dock & Level Access **Loading Doors**



Ability to Combine Units 9-11



BREEAM 'Excellent'



EPC Rating 'A'



EV Charging Points



Grade A Specification





Offices

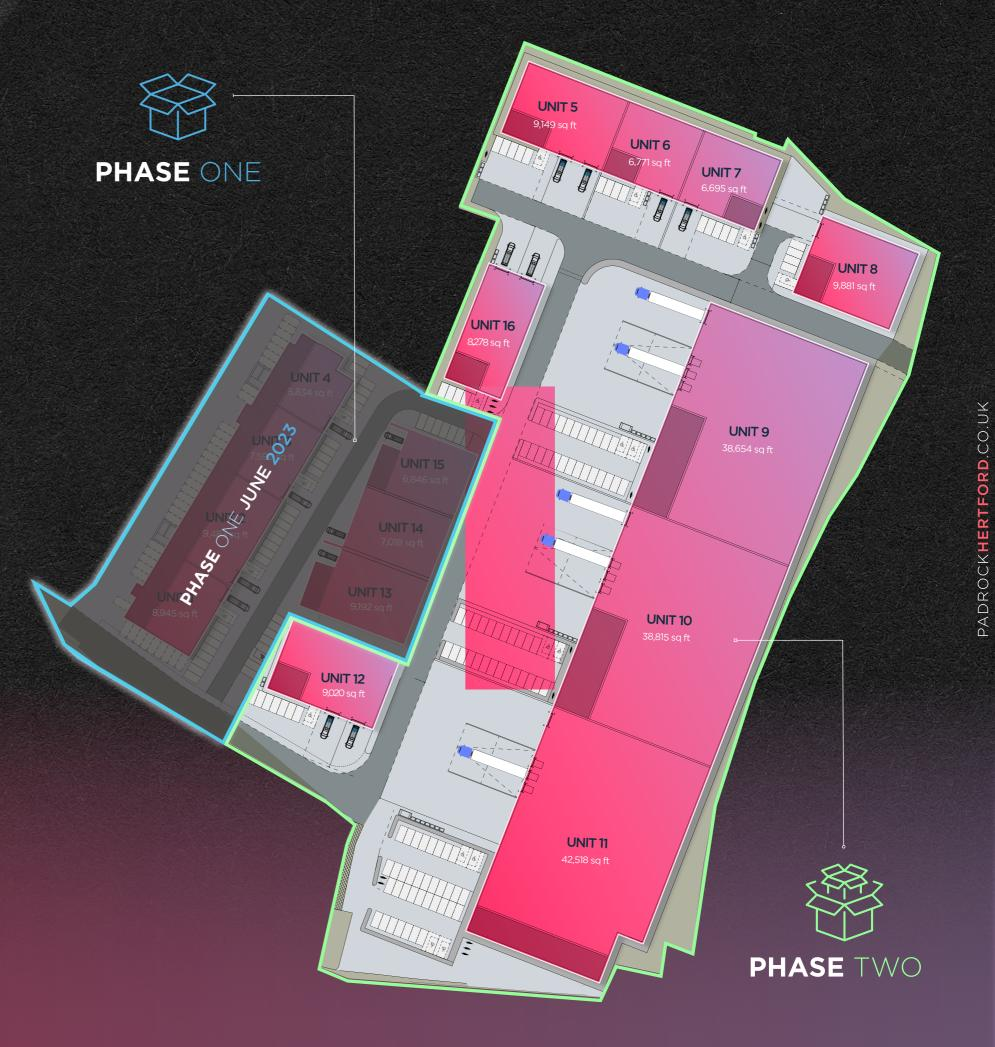


Heating

Amenity Space/ Pocket Park

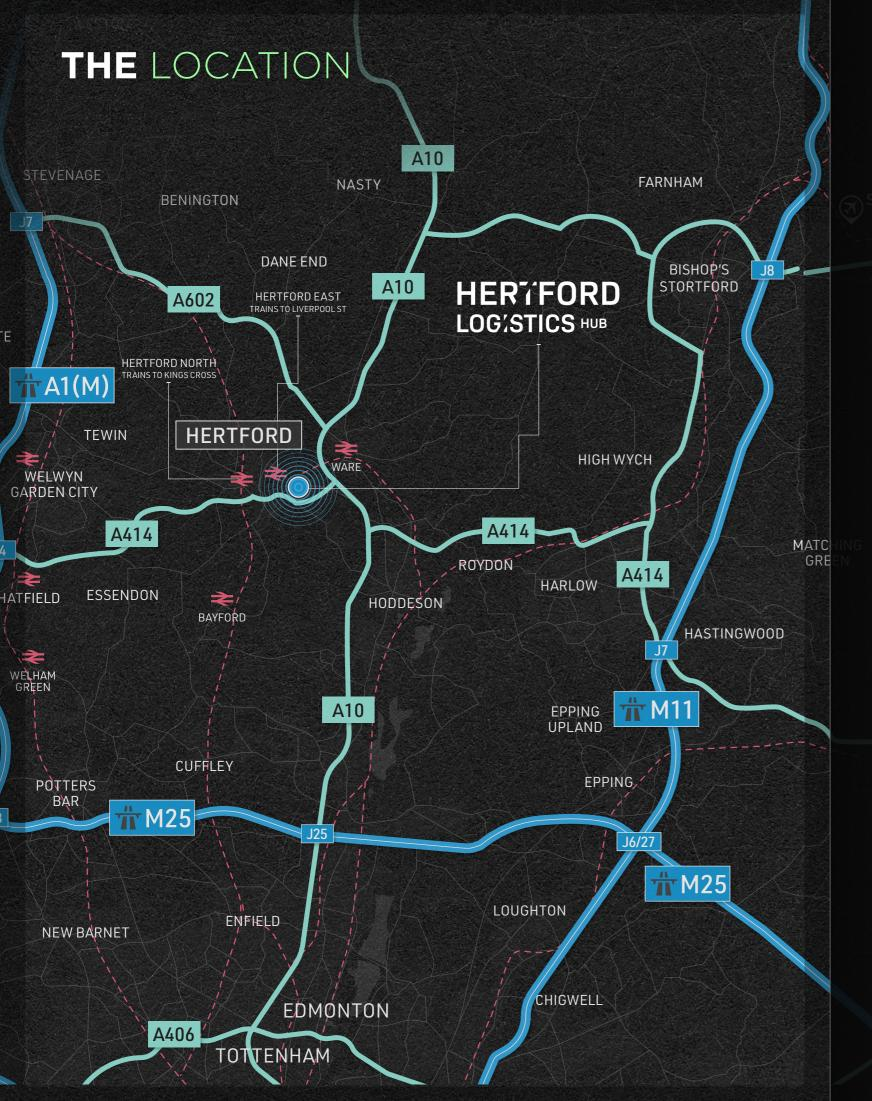


To Central London











A10	1.5 MILES
A1	8 MILES
M25 (J25)	10 MILES
CENTRAL LONDO	ON 31 MILES
CAMBRIDGE	34 MILES



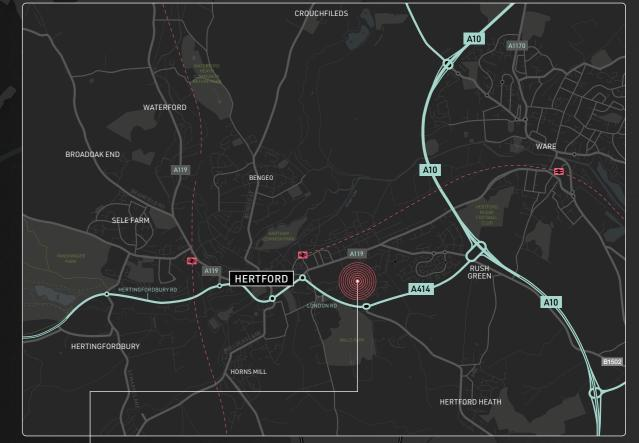
HERTFORD EAST STATION	0.7 MILES
HERTFORD NORTH STATION	1.6 MILES
CENTRAL LONDON	1 HOUR

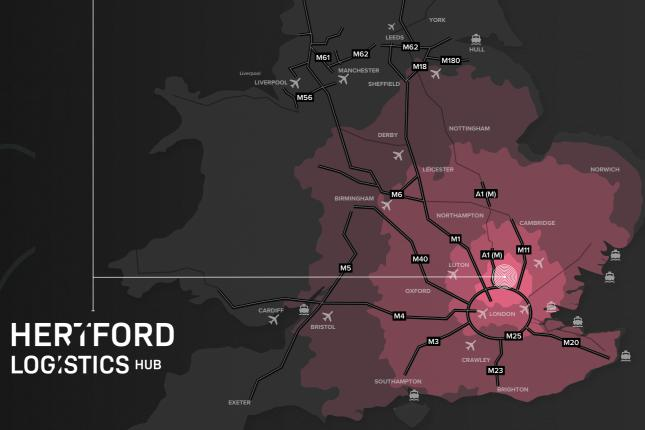


LUTON	20 MILES
STANSTED	20 MILES
LONDON CITY	34 MILES
HEATHROW	39 MILES



PORT OF TILBURY	39 MILES
LONDON GATEWAY	42 MILES
FOLKESTONE	95 MILES
PORT OF DOVER	100 MILES





HERIFORD LOGISTICS HUB



SOPHIE CORDERY

+44 (0)7825 380 457 sophie.cordery@m1agency.co.uk

JONJO LYLES

+44 (0)7388 488 252 jonjo.lyles@mlagency.co.uk

HENRY BODDY

+44 (0)7702 647 955 henry.boddy@m1agency.co.uk



AARAN FORBES

+44 (0)7802 354 754 aaran@pwco.biz

TRACEY GIDLEY

01992 440 744 tracey@pwco.biz

DISCLAIMER PROPERTY DETAILS: These particulars, whilst believed to be accurate are set out as a general outline only for guidance and do not constitute any part of an offer or contract. Intending purchasers should not rely on them as statements or representation of fact, but must satisfy themselves by inspection or otherwise as to their accuracy. We have not carried out a detailed survey no resteaded the services, appliances and specific fittings. Room sizes should not be relied upon for carpets and furnishings. The measurements given are approximate. No person in this firm employment has the authority to make or give any representation or warranty in respect of the property.

Designed and created by <u>Lighty</u> www.eighty.studio