LOGICOR.EU

Logicor Park Dartford

Kent, DAI 5PT

New industrial / warehouse development providing 20 grade A units 2,912 - 5,874 sq ft across 82,203 sq ft

Available now



Logicor Park Dartford

Dartford Crossing provides direct access to Central London and the UK's National Motorway Network.

This high quality industrial estate comprises 20 units of steel portal frame construction suitable for a range of uses.

The units benefit from 8m eaves, Cat A office fit-out and three phase power supply. The site can be accessed via Albion Road, which leads to allocated parking and a yard depth up to 17 metres.



People have qualifications relevant to logistics and distributuion

356K

Households within a 30 minute drivetime

local labour market





New dwellings could be delivered within catchment in the next 5 years

580K

People active in the




Residents looking for employment









Building a greener future

Logicor Park Dartford sets a visionary approach towards sustainability, setting the stage for a greener and more responsible future. Rooted in a deep understanding of human needs, Logicor Park Dartford goes beyond the traditional development, placing people at the heart of its design and operations.



OFO

Habitat for up to 1 million bees

Employee on-site cycle scheme



2m tonnes of CO2 saved by recycling materials during construction

Adjacent to Fastrack bus stop servicing Dartford and Ebbsfleet International stations



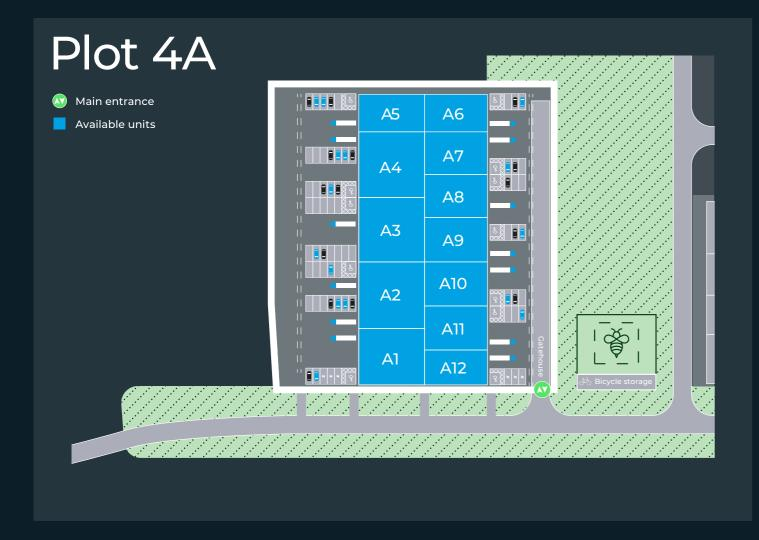




Riverside walk



30% of the estate has been safeguarded for biodiversity improvements

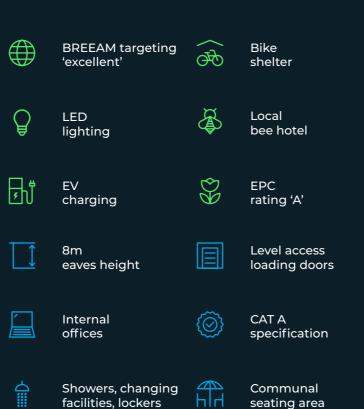




Accommodation

Unit	Warehouse ^{sq Ft}	Office ^{Sq Ft}	Total ^{sq Ft}
Al	4,177	1,164	5,341
A2	4,590	1,266	5,856
A3	4,579	1,267	5,846
A4	4,590	1,284	5,874
A5	2,630	711	3,341
A6	2,575	713	3,288
A7	2,978	852	3,830
A8	2,970	831	3,801
A9	2,977	816	3,793
A10	2,980	852	3,832
A11	2,980	856	3,836
A12	2,579	711	3,290
Total	40,605	11,323	51,928

Specification




Accommodation

Unit	Warehouse ^{Sq Ft}	Office Sq Ft	Total ^{Sq Ft}
B1	2,807	1,029	3,836
B2	2,144	769	2,913
B3	2,141	771	2,912
B4	2,811	1,034	3,845
B5	3,730	1,036	4,766
B6	2,842	775	3,617
B7	2,842	775	3,617
B8	3,728	1,040	4,768
Total	23,045	7,229	30,274

Plot 4B





Specification

	BREEAM targetir 'excellent'
ð	LED lighting
ۍ ۲	EV charging
1	8m eaves height
	Internal offices
	Showers, changiı facilities, lockers



ng

Bike shelter



Local bee hotel



(⊘)

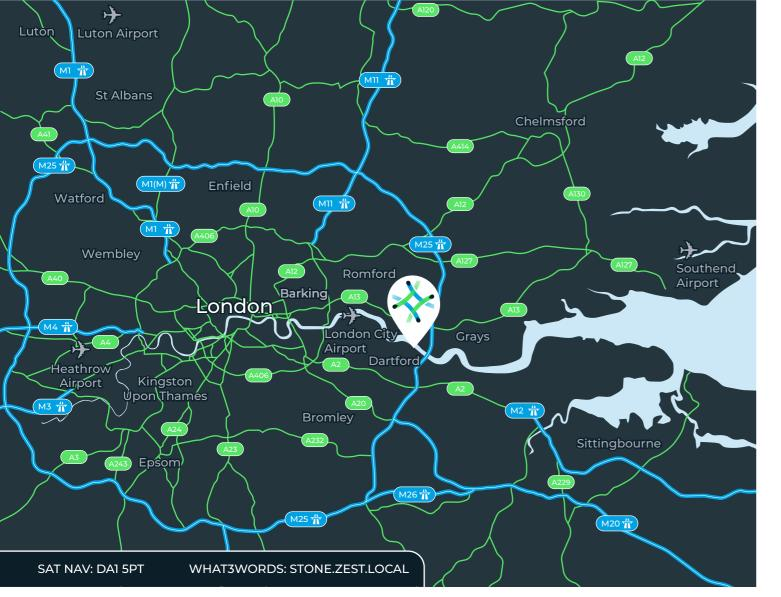
ng

EPC rating 'A'



CAT A specification

Communal seating area



Strategic logistics location

Logicor Park Dartford is located adjacent to the M25 and Dartford Crossing, providing direct access to Central London and the UK's national motorway network. Dartford offers local bus route connectivity to Ebbsfleet. London is 21 miles from the site and London City Airport can be reached in under 30 minutes.

	miles	mins
M25	1	4
A2	3	6
A13	4.5	9
M11	20	22



223	miles	mins
London City Airport	18	28

	miles	mins
Tilbury	12	20
London Gateway	15	24
Dover	60	60
Felixstowe	78	1 hr 20

	mins
London St Pancras	19
London Bridge	38

Logicor

Logicor provides the real estate which enables the flow of trade vital to everyday life.

We own, manage and develop logistics real estate in key transportation hubs and close to major population centres across Europe.

Our real estate and the strength of our network enables our customers' goods to move through the supply chain and into society, every day.

Network

We're on the ground, in the right strategic places. Over 200 dedicated professionals, operating in 19 offices across Europe, leveraging our local knowledge and relationships to advise on and support our customers' needs, delivering value and advantage every step of the way.

Flexible real estate

We have a broad portfolio of properties, including multi-let and big box, to support industries that everyday life depends on. From entrepreneurial food and drink retailers, to e-commerce giants, and global distributors, we provide the ability for them to flex and scale to their needs and benefit from the operational agility and efficiencies this brings.



to work with our customers to find solutions together. Whilst we work with businesses of all sizes, we have a particular focus on small to medium-size enterprises from all sectors. We pride ourselves on creating long-term relationships with our customers by working closely with them to ensure their facilities are optimised for their businesses, creating mutually beneficial solutions to drive efficiency and productivity."

James Carney - Senior Asset Manager

"Our focus has always been

LOGICORPARKDARTFORD.CO.UK

Logicor Park Dartford Kent, DA1 5PT



Jake Huntley - Equity Partner

"Logicor Park Dartford goes beyond the traditional development, placing people at the heart of its design and operations."

Please contact us for further information:



Leah Cave leah.cave@jll.com +44 (0) 7523 929 301

Peter Davidson peter.davidson@jll.com +44 (0) 7920 597 574

Naz Ahmed naz.ahmed@jll.com +44 (0) 7548 777 116



Jake Huntley jake.huntley@dtre.com +44 (0) 7765 154 211

Claudia Harley claudia.harley@dtre.com +44 (0) 7483 068 035

Max Dowley max.dowley@dtre.com +44 (0) 7548 773 999



Tom Booker tom.booker@altusgroup.com +44 (0) 7584 237 141

Chris Birch chris.birch@altusgroup.com +44 (0) 7976 681 951



Fourth Floor, 30 Broadwick Street, London, W1F 8JB LOGICOR.EU ukenquiries@logicor.eu

Misrepresentation Act 1967: Whilst all the information in these particulars is believed to be correct, neither the agent nor their client guarantee its accuracy nor is it intended to form part of any contract. All areas quoted are approximate. September 2023. Designed by cormackadvertising.com