



THE BOX, PADDINGTON IS A NEXT-GENERATION LOGISTICS LOCATION OPTIMISED FOR ULTRA-FAST, SUSTAINABLE DELIVERIES, RIGHT WHERE YOU NEED IT CLOSE TO YOUR CUSTOMERS.

# THE ONLY LOGISTICS LOCATION IN THE HEART OF CENTRAL LONDON



# **Ultra fast**

Closer to customers, surpassing expectations on delivery speed and accuracy.



# **Optimised**

Flexible space in the right location means your operations can run more efficiently.



# Sustainable

Lower mileage and lower emission deliveries.



# **Central location**

Only British Land are creating a network of strategic inner London logistics locations.



# SPACE DESIGNE TO MEBUS YOUR NEEDS





Up to 150,000 sq ft (with mezzanine floor)



Up to 8m clear height



Can support 200 cargo bike spaces



Net zero carbon construction



Located outside of congestion charge zone



Unrivalled access to public transport



Excellent connectivity via A40, A5 and A404



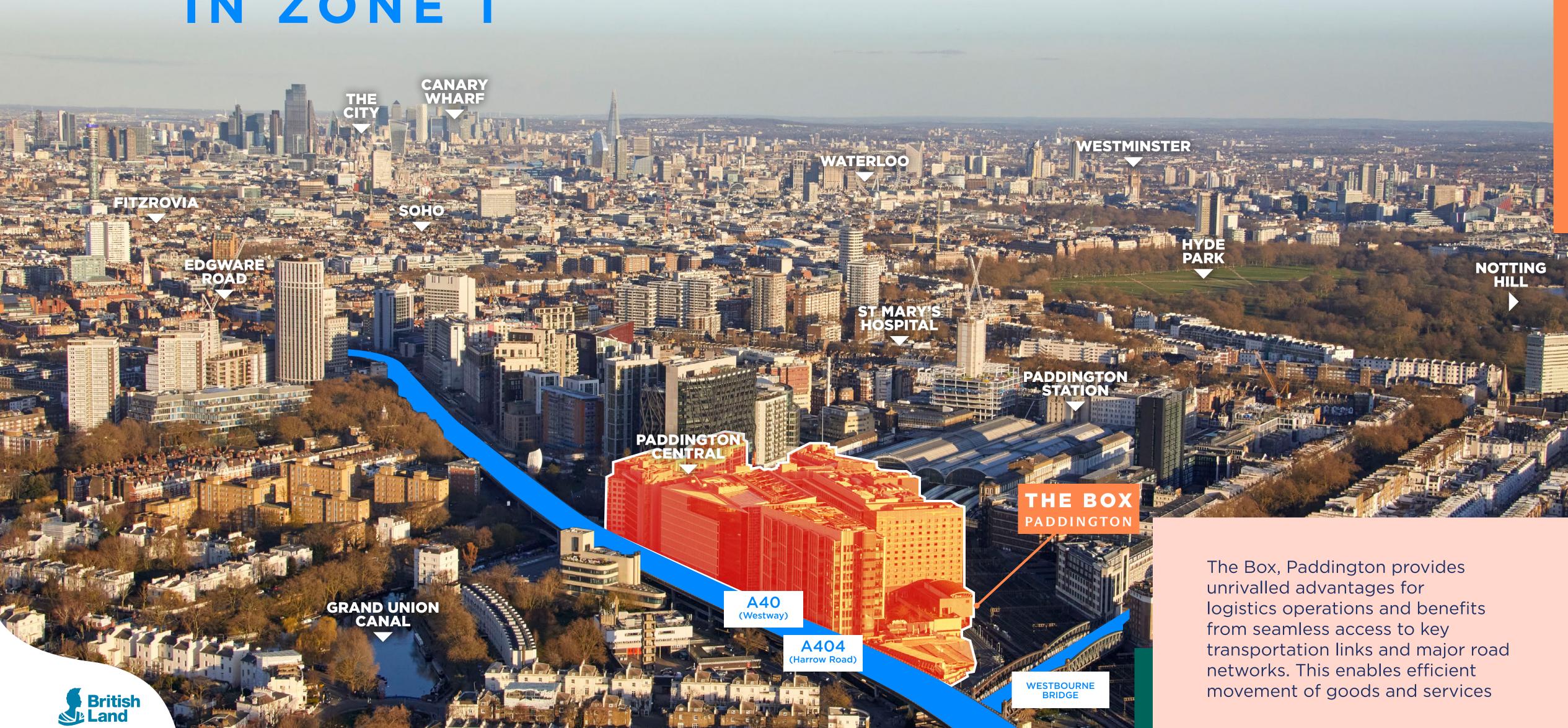
Cycleway access via C44 and C55



Inbound access for largest HGVs



# BE THE FIRST IN ZONE 1



# OPTIMISED AND FLEXIBLE

# THE BOX, PADDINGTON IS DESIGNED FOR FAST TURNAROUND AND HYPER-EFFICIENT OPERATIONS:

- Inbound access for the largest HGVs
- Up to 8 metres clear height
- Supports 200 cargo bike spaces
- Outside of congestion charge zone
- Zero congestion charge for outbound distribution using electric and cycle powered bikes.

### CREATE THE SPACE THAT'S RIGHT FOR YOU

You can configure The Box, Paddington to suit your workflow and needs - with up to 150,000 sq ft of space and an optional mezzanine level.

### COSTS

Each party to bear their own legal costs in this transaction.

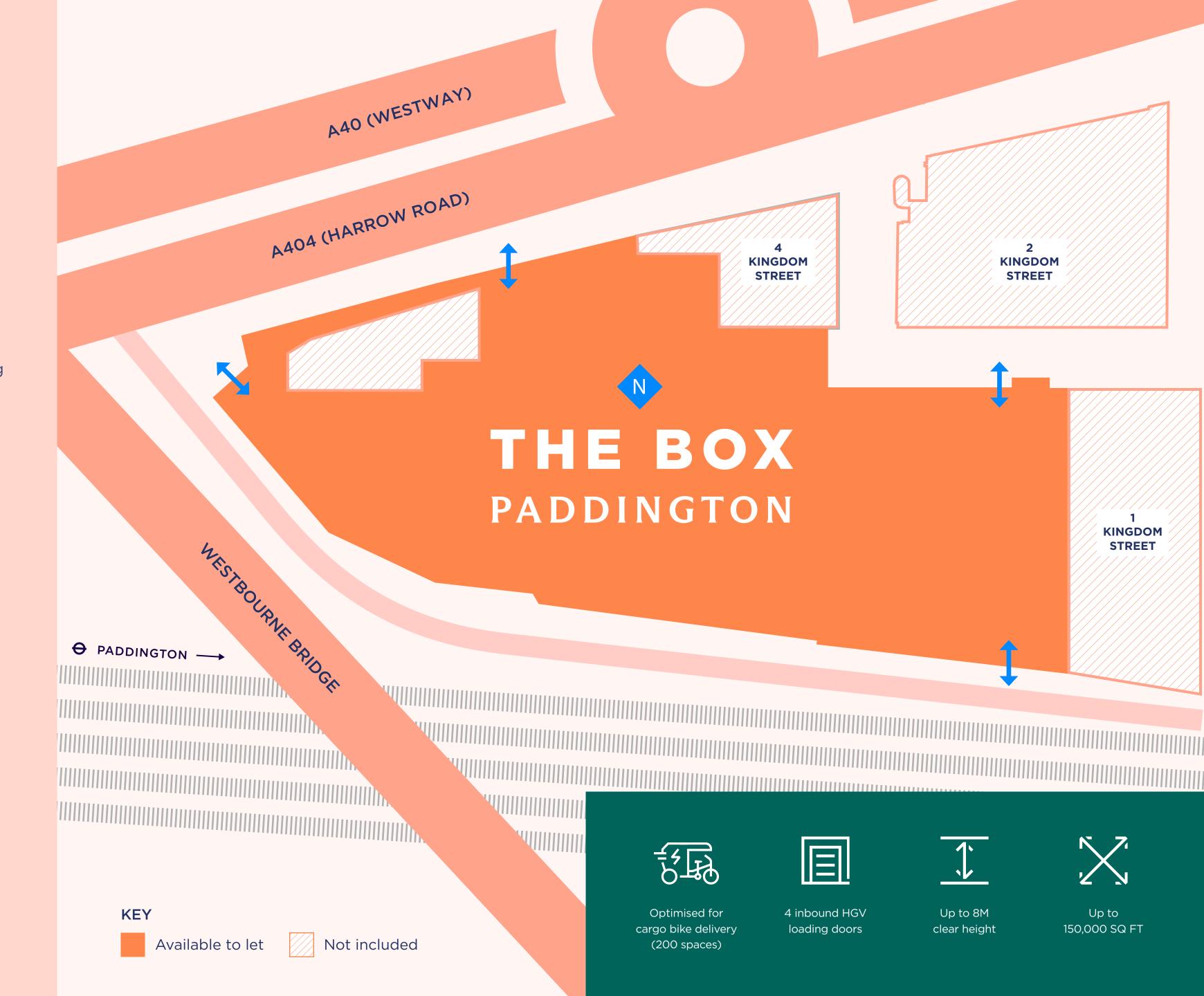
### **RENT**

Upon application.

### **TERMS**

The unit is available by way of a new FRI lease on terms to be agreed.





# CONNECTED TO EVERYWHERE

# YOU'RE SUPER-CONNECTED TO LONDON'S FASTEST NETWORKS

Situated at the intersection of 2 of Central London's major arterial routs (A40 & A5). Accessible via 4 tube lines, National Rail network, Heathrow Express, Elizabeth Line and key cycle highways, The Box, Paddington is super-connected.

585K

People within 15 mins drivetime

2M

People within 30 mins drivetime

5.6M

People within 45 mins drivetime

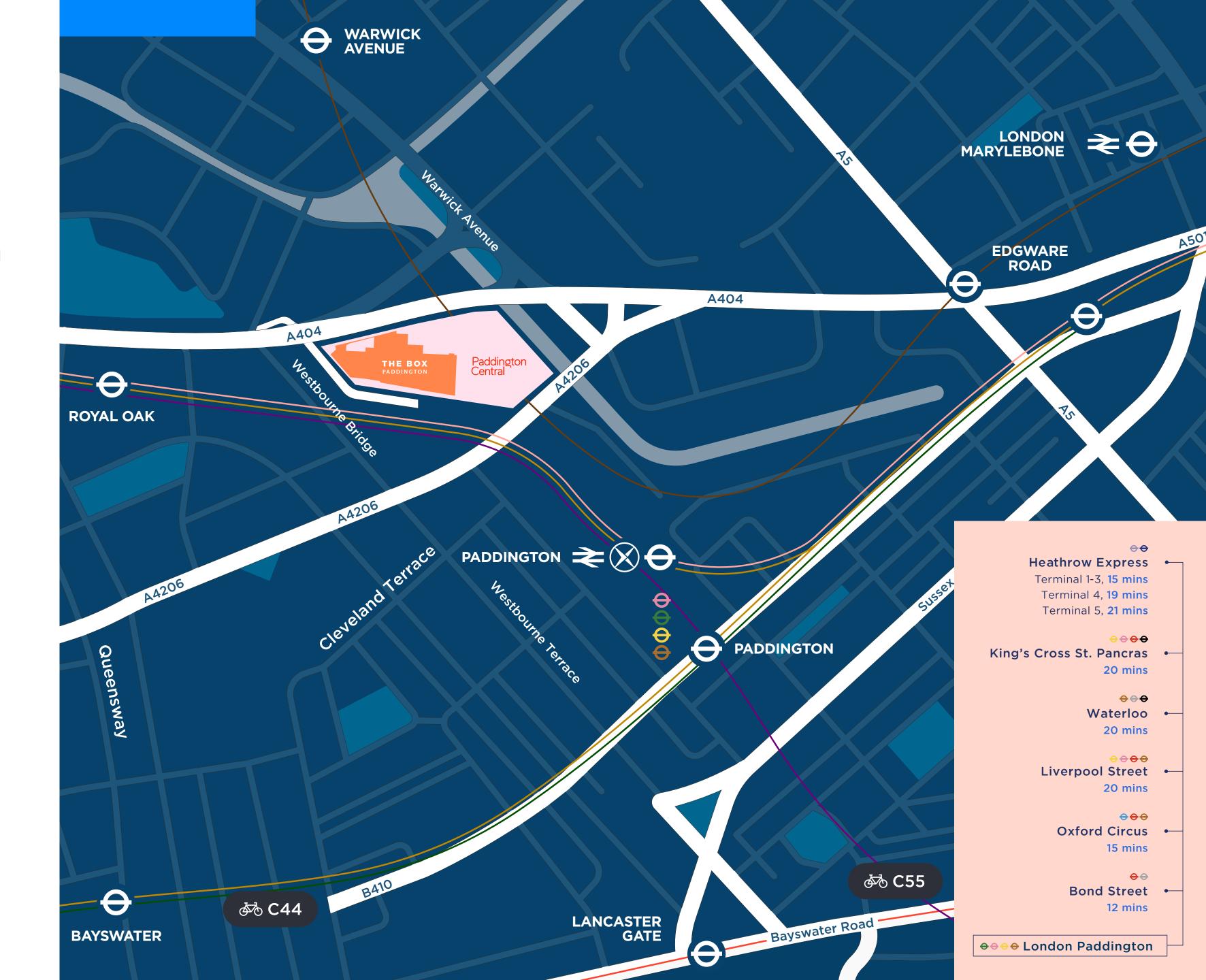
9M

People within 60 mins drivetime

65M

People pass through Paddington Station yearly





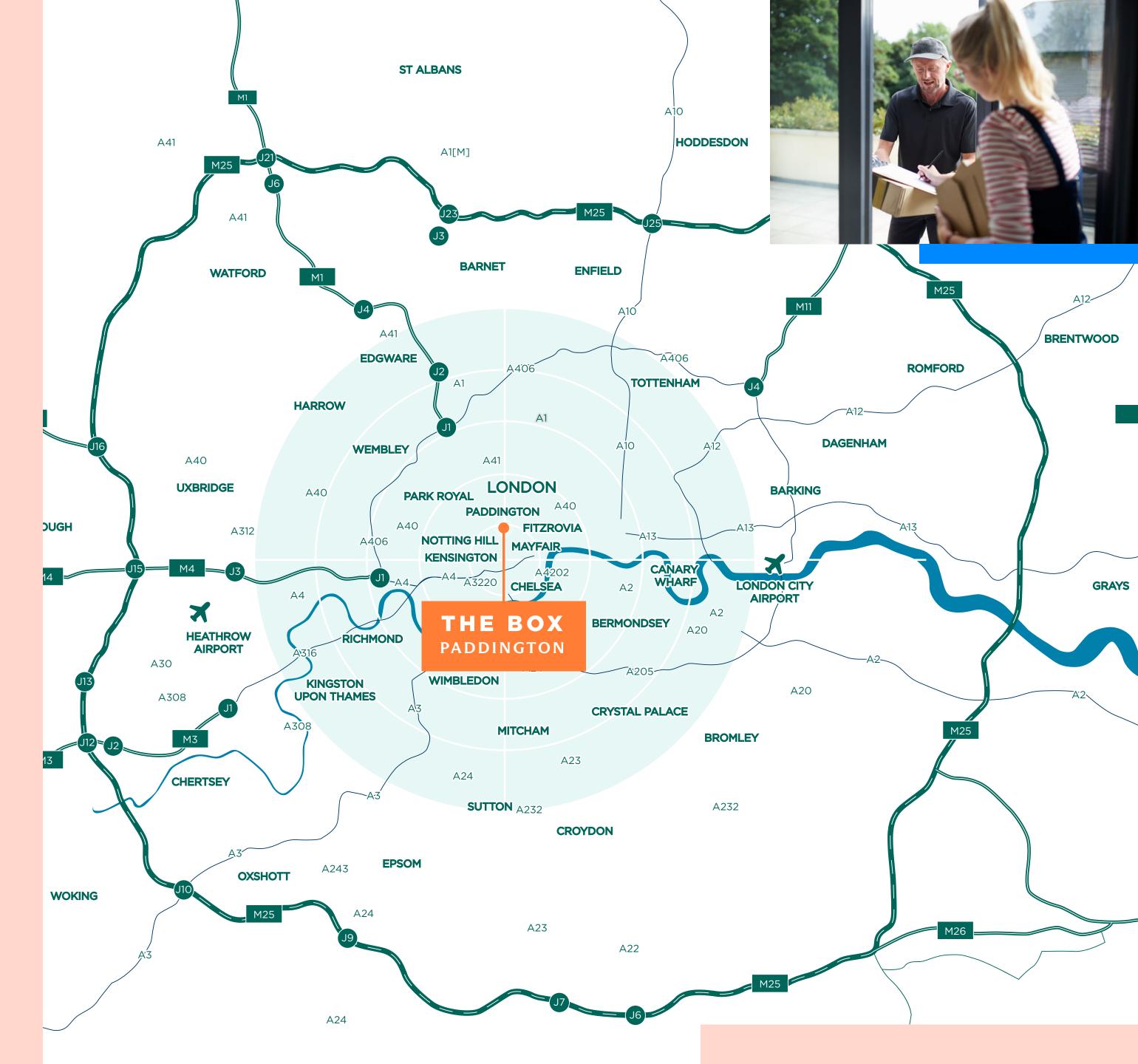
# CLOSER TO LONDON RESIDENTS, RETAIL AND BUSINESS HUBS

Retail Hubs	Miles	<b>Logistics Hubs</b>	Miles
Mayfair	2	Park Royal	6
Oxford Street	2	Barking	17
Westfield London		Enfield	14
(Shepherd's Bush)	2	M25 J16	17
Covent Garden	2	Thurrock	29
Westfield Stratford City	9		

<b>Business Hubs</b>	Miles	Residential areas	Miles
Soho	3	Notting Hill	1.8
Holborn	4	Fitzrovia	2
King's Cross St Pancras	3	Kensington	2
The City of London	3	Chelsea	2
Shoreditch	6	Hammersmith	3
Canary Wharf	8	Fulham	3







# TOWARDS A GREENER FUTURE

# GREENER IS FASTER, CLEANER AND MORE EFFICIENT

The Box, Paddington is optimised for sustainable delivery methods: electric vehicles, cargo bikes, and by hand. These are proven to cut delivery times, distance and carbon footprint better for your deliveries, and better for London and the planet.

# ELECTRIC AND CYCLE POWER VS CONVENTIONAL VANS



# Quieter

Virtually zero noise pollution



# 60% faster

When using cargo bikes over vans<sup>1</sup>



11-20%

Shorter distance travelled<sup>2</sup>



55-90%

Carbon savings per parcel<sup>2</sup>



55-97%

Lower carbon emissions<sup>2</sup>



## Removes

Up to 100 legacy vans from London's streets







Zero congestion charge for outbound distribution using electric and cycle powered bikes.

delivery mates

# GET IN TOUCH WE'RE READY TO DELIVER



Mike Best +44 (0) 7922 664 292 mike.best@britishland.com

### DTRE

Richard Harman +44 (0) 7776 200 143 Richard.Harman@dtre.com

### DTRE

Charlie Wing +44 (0) 7483 068 030 Charlie.Wing@dtre.com



Tessa English +44 (0) 7710 059 767 Tessa.English@jll.com

# 

Leah Cave +44 (0) 2078 524 297 Leah.Cave@jll.com

The British Land Company PLC and their agents give notice that: These particulars are set out as a general outline only, for the guidance of intending purchasers or lessees and do not constitute, nor constitute part of, an offer or contract; all descriptions, images, dimensions, references to condition and necessary permission for use in occupation and other details are given without responsibility, and any intending purchasers or tenants should not rely on them as statements or representations of fact, but must satisfy themselves by inspection or otherwise as to the correctness of each of them. All floor areas and measurements are approximate September 2023. Designed by DixonBaxi.



