

Perfectly located for last-mile deliveries, these four units offer 21,225 - 33,780 sq ft of highly-specified space. Providing access to A643, Junction 2 of the M621 and Leeds City Centre in less than a 10-minute drivetime, Velocity Point is amplifying connectivity to place ambitious occupiers in prime position for growth.

UNITS 6 - 9

21,225 -33,780 SQ FT

> AVAILABLE IMMEDIATELY

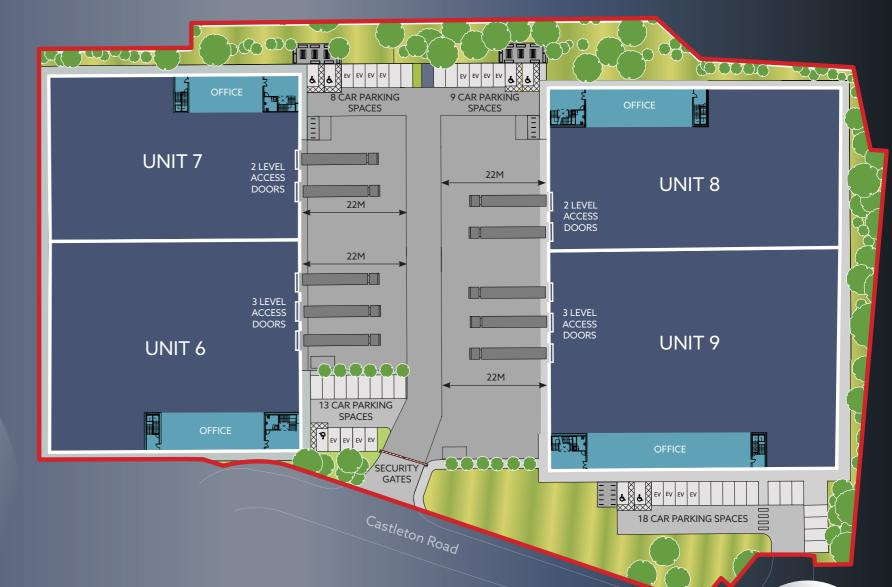
LEEDS IS THE LARGEST MANUFACTURING BASE OUTSIDE OF LONDON

FULL GATED SECURE SITE

PERFECTLY
POSITIONED
TO SERVE LEEDS, WITH
DIRECT LINKS TO THE UK
MOTORWAY NETWORK

EPC - A

BREEAM EXCELLENT RATING



Accommodation (all dimensions GIA)

UNIT 6	SQ M	SQ FT
First Floor Office	239.5	2,578
Ground Floor Office	57.3	617
Warehouse	2,233.2	24,038
TOTAL	2,530	27,233
UNIT 7	SQ M	SQ FT
First Floor Office	199.8	2,151
Ground Floor Office	58.5	630
Warehouse	1,713.5	18,444
TOTAL	1,971.8	21,225

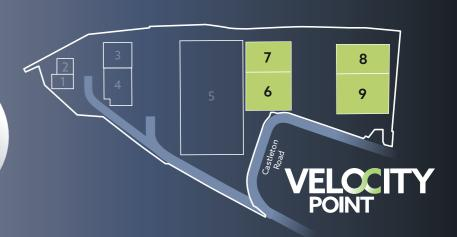
UNIT 8	SQ M	SQ FT
First Floor Office	221.7	2,386
Ground Floor Office	53.9	580
Warehouse	1,937.2	20,852
TOTAL	2,212.8	23,818
UNIT 9	SQ M	SQ FT
First Floor Office	312.7	3,366
Ground Floor Office	55.8	860
Warehouse	2,769.8	29,554
TOTAL	3,138.3	33,780

10M HAUNCH HEIGHT

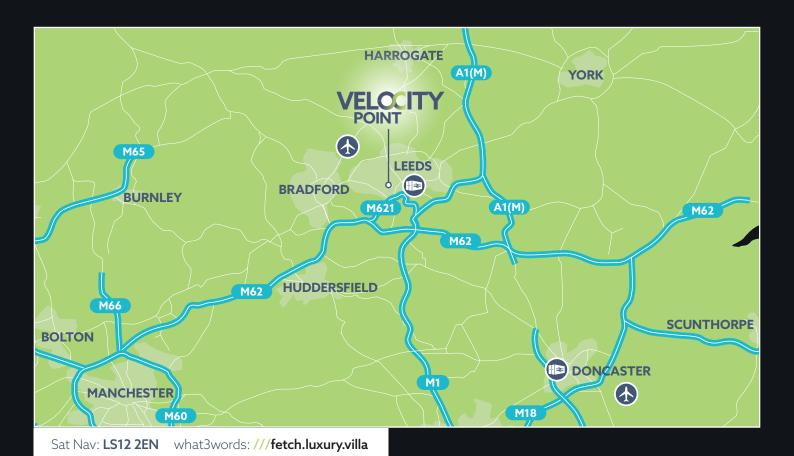
2 EV CHARGING POINTS PER UNIT

22M YARD DEPTH

SOLAR PVS







Driving Forward Connectivity

Drive times	Minutes	Miles
Leeds City Centre	5	1.5
M621 Junction 2	7	2.4
M1 Junction 44	11	6.0
M62 Junction 28	15	6.1
M1 Junction 43	12	6.6
Leeds Bradford Airport	25	9.2



Danielle Raunjak danielle.raunjak@cbre.com 07714 145 984

Mike Baugh mike.baugh@cbre.com 07785 284 994



Matthew Ewin matthew.ewin@savills.com 07811 676 695

Tom Asher tom.asher@savills.com 07738 144 646



Josh Holmes joshholmes@cartertowler.co.uk 07984 444 972

Hazel Cooper hazelcooper@cartertowler.co.uk 07811 234 627

A Development By





VELOCITYPOINTLEEDS.CO.UK