



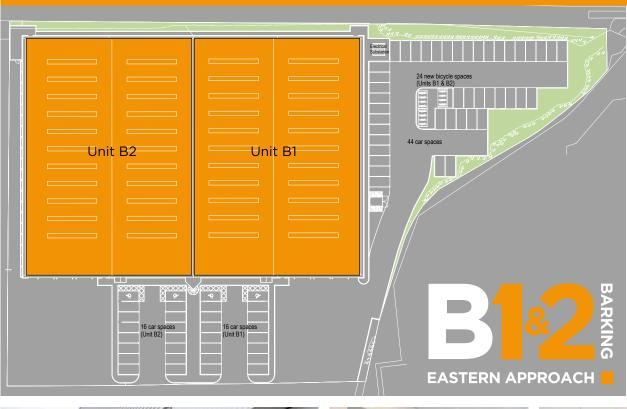
- ✓ 2 BRAND NEW HIGH QUALITY SEMI-DETACHED WAREHOUSE UNITS FROM 25,215 TO 50,568 SQ FT TO LET
- **∠** LOCATED WITHIN BARKINGS PREMIER LOGISTICS LOCATION, WITH IMMEDIATE ACCESS TO THE A13





B1&2 • EASTERN APPROACH • 25 ALFREDS WAY • IG11 OAG





DESCRIPTION

Each unit will provide high quality warehouse accommodation, with office accommodation at first floor level.

Ample loading and parking are provided to the front of each unit, plus further car parking to the side of unit B1.

















LOCATION

Eastern Approach is a prominent and well established estate within one of the principal commercial areas of Barking being situated on the A13, just to the west of the Lodge Avenue roundabout.

The A13 serves into central London and also provides swift access the A406 (North Circular Road) to the west and the M25 (junction 30/31) to the east.

TERMS

The property is available by way of a new FRI lease, upon terms to be agreed. Units are available individually or combined.

RENT

Rent upon application.

DISTANCES miles

BARKING STATION (Overground, District, Hammersmith & City)	2
A406	2
CITY AIRPORT	5
M11	7
M25 JUNCTION 30	9
CENTRAL LONDON	11
DARTFORD CROSSING	12
STANSTED AIRPORT	29

SERVICE CHARGE

A service charge is levied for the upkeep and maintenance of the estate. Further details upon request.

ENERGY PERFORMANCE CERTIFICATE

EPC Rating A.

FOR FURTHER DETAILS PLEASE CONTACT:



Steve Richmond

07771 900682 stephen.richmond@altusgroup.com

Chris Birch

07976 681951

chris.birch@altusgroup.com

GLENNY

Peter Higgins

07900 990805 p.higgins@glenny.co.uk

Victoria Forster

07553 416427 v.forster@glenny.co.uk

Misrepresentation Act 1967 - Whilst all the information in these particulars is believed to be correct, neither the agent nor their Client guarantee its accuracy nor is it intended to form part of any contract. All areas quoted are approximate. December 2023

